CORPORATE GOVERNANCE MATTERS

A CLOSER LOOK AT ORGANIZATIONAL Choices and Their Consequences

THIRD EDITION



DAVID LARCKER Brian Tayan

FREE SAMPLE CHAPTER SHARE WITH OTHERS

8+

Y

f

in

Corporate Governance Matters


Third Edition


Business & Marketing Books, eBooks & Video




Pearson and FT Press, an imprint of Pearson, publish content from the world's best minds on the most important business and management topics. InformIT is the online presence of Pearson imprints focused on professional workforce topics including IT, business applications, and leadership.

Visit **informit.com/business** to shop and read sample chapters from featured products including these bestsellers.









informit.com the trusted technology learning source

Corporate Governance Matters

A Closer Look at Organizational Choices and Their Consequences

Third Edition

David Larcker Brian Tayan



Editor-in-Chief: Mark L. Taub Acquisitions Editor: Malobika Chakraborty Development Editor: Sheri Replin Managing Editor: Sandra Schroeder Senior Project Editor: Lori Lyons Production Manager: Vaishnavi Venkatesan/codeMantra Copy Editor: Paula Lowell Indexer: Ken Johnson Proofreader: Betty Pessagno Cover Designer: Chuti Prasertsith Compositor: codeMantra

Many of the designations used by manufacturers and sellers to distinguish their products are claimed as trademarks. Where those designations appear in this book, and the publisher was aware of a trademark claim, the designations have been printed with initial capital letters or in all capitals.

The authors and publisher have taken care in the preparation of this book, but make no expressed or implied warranty of any kind and assume no responsibility for errors or omissions. No liability is assumed for incidental or consequential damages in connection with or arising out of the use of the information or programs contained herein.

For information about buying this title in bulk quantities, or for special sales opportunities (which may include electronic versions; custom cover designs; and content particular to your business, training goals, marketing focus, or branding interests), please contact our corporate sales department at corpsales@pearsoned.com or (800) 382-3419.

For government sales inquiries, please contact governmentsales@pearsoned.com.

For questions about sales outside the U.S., please contact intlcs@pearson.com.

Visit us on the web: informit.com/business

Library of Congress Control Number: 2020941960

Copyright © 2021 Pearson Education, Inc.

All rights reserved. This publication is protected by copyright, and permission must be obtained from the publisher prior to any prohibited reproduction, storage in a retrieval system, or transmission in any form or by any means, electronic, mechanical, photocopying, recording, or likewise. For information regarding permissions, request forms and the appropriate contacts within the Pearson Education Global Rights & Permissions Department, please visit www.pearson.com/permissions/.

ISBN-13: 978-0-13-666002-6

ISBN-10: 0-13-666002-9

ScoutAutomatedPrintCode

To Sally, Sarah, and Daniel, Jack, Louise, and Brad, Michelle and Rita Nick This page intentionally left blank

Contents at a Glance

	Preface
Chapter 1	Introduction to Corporate Governance1
Chapter 2	International Corporate Governance
Chapter 3	Board of Directors: Duties and Liability
Chapter 4	Board of Directors: Selection, Compensation, and Removal 79
Chapter 5	Board of Directors: Structure and Consequences 109
Chapter 6	Strategy, Performance Measurement, and Risk Management
Chapter 7	CEO Selection, Turnover, and Succession Planning 181
Chapter 8	Executive Compensation and Incentives 211
Chapter 9	Executive Equity Ownership 251
Chapter 10	Financial Reporting and External Audit
Chapter 11	The Market for Corporate Control
Chapter 12	Shareholders and Shareholder Activism
Chapter 13	Stakeholders and Stakeholder Activism
Chapter 14	Corporate Governance and ESG Ratings 425
Chapter 15	Alternative Models of Governance
Chapter 16	Summary and Conclusions 473
	Index

Contents

	Preface	xviii
Chapter 1	Introduction to Corporate Governance. Self-Interested Executives Defining Corporate Governance Corporate Governance Standards Best Practice or Best Practices? Does "One Size Fit All"? Relationship between Corporate Governance and Firm Performance Endnotes	
Chapter 2	International Corporate Governance Capital Market Efficiency Legal Tradition. Accounting Standards Enforcement of Regulations Societal and Cultural Values. Individual National Governance Structures United States United Kingdom Germany. Japan. South Korea China India Brazil Russia Endnotes	.19 .22 .23 .25 .26 .28 .29 .31 .35 .37 .40 .41 .43 .44 .44 .44
Chapter 3	Board of Directors: Duties and Liability Board Responsibilities Board Independence	.55

	The Operations of the Board57
	Board Committees60
	Duration of Director Terms
	Director Elections
	Removal of Directors
	Legal Obligations of Directors
	Fiduciary Duty
	Environmental, Social, and Governance (ESG)
	Disclosure Obligations under Securities Laws
	Legal Enforcement of State Corporate Law (Fiduciary Duties)72
	Legal Enforcement of Federal Securities Laws
	Director Indemnification and D&O Insurance
	Endnotes
Chapter 4	Board of Directors: Selection, Compensation, and Removal 79
•	Market for Directors
	Criteria for Director Recruitment
	Active CEOs
	International Experience
	Special Expertise
	Diverse Directors
	Professional Directors
	Disclosure Requirements for Director Qualifications
	Director Recruitment Process
	Director Compensation
	Ownership Guidelines
	Board Evaluation
	Removal of Directors
	Endnotes
Chapter 5	Board of Directors: Structure and Consequences
-	Board Structure
	Chairman of the Board
	Lead Independent Director
	Outside Directors
	Board Independence

	Independent Committees	125
	Bankers on the Board	126
	Financial Experts on Board	127
	Politically Connected Boards	127
	Employee Representation	129
	Boards with "Busy" Directors	131
	Interlocked (or Connected) Boards	134
	Committee Overlap	135
	Board Size	136
	Board Diversity	136
	Female Directors	138
	Summary	139
	Endnotes	141
	Interlude	150
Chapter 6	Strategy, Performance Measurement, and Risk	
	Management	151
	Organizational Strategy	151
	Strategy Implementation Process	154
	Business Model Development and Testing	156
	Example 1: Fast-Food Chain and Employee Turnover	156
	Example 2: Financial Services Firm and Investment	450
	Advisor Retention	
	Key Performance Measures	
	How Well Are Boards Doing with Performance Measures and Business Models?	162
	Risk and Risk Management	
	Risk and Risk Tolerance.	
	Risk to the Business Model	
	Risk Management	
	Oversight of Risk Management	172
	Assessing Board Performance on Risk Management	
	Cybersecurity	175
	Endnotes	
Chapter 7	CEO Selection, Turnover, and Succession Planning	181
	Labor Market for Chief Executive Officers	

Contents

	Labor Pool of CEO Talent	184
	CEO Turnover	186
	Newly Appointed CEOs	
	Models of CEO Succession	193
	External Candidate	193
	President and/or Chief Operating Officer	195
	Horse Race	196
	Inside-Outside Model	
	The Succession Process	
	How Well Are Boards Doing with Succession Planning?	201
	Executive Search Firms	203
	Endnotes	205
Chapter 8	Executive Compensation and Incentives	211
-	The Controversy over Executive Compensation	212
	Competing Theories of CEO Pay	213
	Components of Compensation	
	Determining Compensation	218
	Compensation Consultants	
	Compensation Levels	
	Ratio of CEO Pay to Other Top Executive Pay	226
	Ratio of CEO Pay to Average Employee Pay	229
	Compensation Mix	230
	Short-Term Incentives	233
	Long-Term Incentives	235
	Benefits and Perquisites	237
	Compensation Disclosure	238
	Say-on-Pay	239
	Competing Theories of CEO Pay	242
	Endnotes	243
Chapter 9	Executive Equity Ownership	251
	Equity Ownership and Firm Performance	251
	Equity Ownership and Risk	254
	Equity Ownership and Agency Costs	259
	Accounting Manipulation	260

	Manipulation of Equity Grants	261
	Other Examples of Value Extraction through Timing	263
	Equity Sales and Insider Trading	264
	Rule 10b5-1	267
	Hedging	269
	Pledging	273
	Repricing and Exchange Offers	
	Endnotes	
Chapter 10	Financial Reporting and External Audit	285
	The Audit Committee	285
	Accounting Quality, Transparency, and Controls	286
	Financial Reporting Quality.	288
	Non-GAAP Reporting	290
	Financial Restatements	291
	Models to Detect Accounting Manipulations	297
	The External Audit	
	Audit Quality	302
	Structure of Audit Industry	
	Impact of Sarbanes–Oxley	
	External Auditor as CFO	
	Auditor Rotation	
	Endnotes	
Chapter 11	The Market for Corporate Control	319
-	The Market for Corporate Control	
	Stock Market Assessment of Acquiring and Target Firms	324
	Who Gets Acquired?	324
	Who Gets the Value in a Takeover?	327
	Antitakeover Protections	330
	Antitakeover Actions	
	Poison Pills	333
	Staggered Board	335
	State of Incorporation	
	Dual-Class Shares	
	Warding Off Unwanted Acquirers	
	Endnotes	

Chapter 12	Shareholders and Shareholder Activism	351
	The Role of Shareholders	
	Blockholders and Institutional Investors	
	Institutional Investors and Proxy Voting	357
	Activist Investors	
	Pension Funds	
	ESG and Socially Responsible Investing	363
	Individual Activist Investors	
	Activist Hedge Funds	
	The Rise of Index Investing	
	Shareholder Democracy and Corporate Engagement	
	Majority Voting in Uncontested Director Elections	
	Proxy Access.	372
	Proxy Voting	372
	Corporate Engagement	
	Proxy Advisory Firms	
	Endnotes	
Chapter 13	Stakeholders and Stakeholder Activism	391
	Pressure to Incorporate Stakeholder Interests	392
	Legal and Economic Implications	397
	Director and CEO Views on Stakeholders	401
	ESG Metrics and Disclosure	
	External Assessment of ESG	
	Endnotes	417
Chapter 14	Corporate Governance and ESG Ratings	425
	Third-Party Ratings	425
	Credit Ratings	426
	Commercial Corporate Governance Ratings	428
	ISS: Corporate Governance Quotient	428
	ISS: Governance Risk Indicators	430
	ISS: QualityScore	
	MSCI ESG Governance Metrics	431
	Testing the Predictability of Corporate Governance Ratings	432

	The Viability of Governance Ratings	.438
	ESG Ratings	.439
	MSCI ESG	.440
	Sustainalytics	.441
	Vigeo Eiris	.442
	HIP (Human Impact + Profit)	.442
	ISS E&S Disclosure QualityScore	
	TruValue Labs	
	Evaluation of ESG Ratings	
	Endnotes	
Chapter 15	Alternative Models of Governance	
	Family-Controlled Corporations	.449
	Venture-Backed Companies	.452
	Private Equity-Owned Companies	.458
	Nonprofit Organizations	.462
	Endnotes	.466
Chapter 16	Summary and Conclusions	473
p	Testing Remains Insufficient.	
	The Current Focus Is Misdirected	
	Important Variables Are Clearly Missing	
	Context Is Important	
	Rights of Shareholders and Stakeholders	
	Endnotes	
		.410
	Index	. 481

Acknowledgments

First and foremost, we would like to thank Michelle E. Gutman of the Stanford Graduate School of Business, without whom this book would not have been possible. Michelle provided incredible support throughout this project and was instrumental at each step of the way, from concept and outline, to research, editing, and production. Her incredible work ethic and positive attitude are a model that researchers should strive to emulate, and our work and lives have been greatly enhanced because of her.

We would also like to thank the many experts who provided insight, commentary, and feedback to this work. In particular, we would like to thank Michael Klausner (Stanford Law School), who was invaluable in clarifying legal constructs—particularly those described in Chapter 3, Chapter 11, and Chapter 14. Priya Cherian Huskins (Woodruff-Sawyer & Co) was similarly invaluable in clarifying indemnifications and D&O insurance. Stephen Miles (The Miles Group) and Thomas Friel (Heidrick & Struggles) provided real-world insight into CEO succession planning, the executive recruitment process, and the labor market for directors. Ira Kay (Proxy Governance) provided important contextual understanding of executive compensation. Abe Friedman (CamberView Partners) helped us understand proxy voting from an institutional investor perspective.

The factual depth of this book would not have been possible without the generous resources made available to us by Stanford University. We would like to extend a special thank you to Arthur and Toni Rembi Rock for their generous funding of governance research through the Rock Center for Corporate Governance at Stanford University. We have been greatly enriched through the collaboration this center has allowed, particularly with our colleagues Michael Callahan, Robert Daines, Joseph Grundfest, Amanda Packel, and Kristen Savelle. Thank you also to Jonathan Levin of Stanford Graduate School of Business for his support of the Corporate Governance Research Initiative. We appreciate the resources and collaboration provided by Julie Williamsen and our colleagues in the Research Hub at Stanford Graduate School of Business. We would also like to thank David Chun (Equilar) for providing some of the compensation data used in the book.

We are grateful to Christopher Armstrong, Maria Correia, Ian Gow, John Kepler, Allan McCall, Gaizka Ormazabal, Daniel Taylor, Edward Watts, Youfei Xiao, Anastasia Zakolyukina, and Christina Zhu for their excellent assistance and thoughtful conversations about corporate governance. They also tolerated the idiosyncrasies of the lead author, for which he is particularly thankful. Thank you to Sally Larcker for her rigorous and methodical editing of this work as we approached publication, and to Jeannine Williams for her diligent assistance throughout this project.

We are grateful to the high-quality support provided by Malobika Chakraborty, Sheri Replin, Lori Lyons, Paula Lowell, Vaishnavi Venkatesan, and others at Pearson. We would like to thank Stephen Kobrin for encouraging us to write this book.

Finally, thank you to our families—Sally, Sarah, Dan, Reese, Amy, Alexa, Avery, and Booker—who love and support us each day.

About the Authors

David Larcker is James Irvin Miller Professor of Accounting (Emeritus) at Stanford Graduate School of Business; Director of the Corporate Governance Research Initiative; and Senior Faculty, Arthur and Toni Rembe Rock Center for Corporate Governance. David's research focuses on executive compensation, corporate governance, and managerial accounting. He has published many research papers and is frequently quoted in both the popular and business press.

He received his BS and MS in engineering from the University of Missouri–Rolla and his PhD in business from the University of Kansas. He previously was on the faculty of the Kellogg Graduate School of Management at Northwestern University and The Wharton School at the University of Pennsylvania. Professor Larcker presently serves on the Board of Trustees for the Wells Fargo Funds.

Brian Tayan is a member of the Corporate Governance Research Initiative at Stanford Graduate School of Business. He has written broadly on the subject of corporate governance, including studies and other materials on boards of directors, succession planning, executive compensation, financial accounting, and shareholder relations.

Previously, Brian worked as a financial analyst at Stanford University's Office of the CEO and as an investment associate at UBS Private Wealth Management. He received his MBA from the Stanford Graduate School of Business and his BA from Princeton University.

Additional resources and supporting material for this book are available at:

Stanford Graduate School of Business The Corporate Governance Research Initiative www.gsb.stanford.edu/cgri-research

Preface

This is a book about corporate governance, written from an organizational perspective. It is intended for practitioners and aspiring practitioners who are interested in improving governance systems in their organizations. Unlike many other books on governance, this book is *not* written primarily from a legal perspective. Although we describe the legal obligations of selected organizational participants, our objective is not to rehash legal constructs. Books written by trained lawyers are much better for that purpose, and many fine works explain these obligations for the practitioner. Instead, our purpose is to examine the choices that organizations can make in designing governance systems and the impact those choices have on executive decision making and the organization's performance. This book is therefore relevant to corporate directors, executives, institutional investors, lawyers, and regulators who make organizational decisions.

Corporate governance is a topic that suffers from considerable rhetoric. In writing this book, we have attempted to correct many misconceptions. Rather than write a book that is based on opinion, we use the knowledge contained in the extensive body of professional and scholarly research to guide our discussion and justify our conclusions. This approach does not always lead to simple recommendations, but it has the advantage of being grounded in factual evidence. As you will see, not every governance question has been the subject of rigorous empirical study, nor is every question amenable to a simple solution. There are gaps in our knowledge that will need to be addressed by further study. Still, we hope this book provides a framework that enables practitioners to make sound decisions that are well supported by careful research.

In each chapter, we focus on a particular governance feature, describe its potential benefits and costs, review the research evidence, and then draw conclusions. Although the book is written so that it can be read from cover to cover, each chapter also stands on its own; readers can select the chapters that are most relevant to their interests (board structure, CEO succession planning, executive compensation, and so on). This book along with our set of associated case studies and teaching materials—is also suitable for undergraduate and graduate university courses and executive education programs.

We believe it is important for organizations to take a deliberate approach in designing governance systems. We believe this book provides the information that allows them to do so.

13

Stakeholders and Stakeholder Activism

The governance mechanisms discussed in this book so far have been considered from a shareholder-centric perspective. A fundamental premise throughout is that the primary purpose of a corporation is to create value for shareholders and the obligation of a board is to ensure this purpose is achieved. Chapter 3 outlines board operations and fiduciary duties from this standpoint. Chapter 6 evaluates strategy development and risk management with this objective in mind. Chapter 11 accepts the premise that an effective market for control facilitates the transfer of corporate assets to owners who will derive the highest value from them. Many of the empirical studies discussed in this book measure the effectiveness of governance mechanisms by their impact on shareholder value and corporate profitability, and the central definition of corporate governance that we employ—that a separation between the ownership of a company and its management creates opportunity for self-interested managers to take actions that benefit themselves at the expense of shareholders—is rooted in the premise that preserving shareholder value is a primary objective.

An alternative viewpoint, however, exists—that a corporation should exist not only to increase value for shareholders but also to address the needs of other (non-shareholder) stakeholders. These stakeholders include employees, trade unions, customers, suppliers, local communities, and society. In this chapter, we turn to this issue. We start with an overview of the pressures that corporate managers face to incorporate stakeholder objectives into their planning, including pressures that come from their own shareholder base. We discuss the legal and economic implications of a stakeholder-centric governance model, including its potential impact on strategy, risk, and value creation. Then we examine how corporate managers and directors view their obligations to stakeholders, and discuss the recent trend of CEO activism on social issues. We end with a discussion of the metrics used to track a corporation's progress toward achieving social goals—including those developed by third-party rating providers—and their effectiveness.

As we will see, managing a corporation from a stakeholder perspective is not a simple undertaking and highlights a fundamental tension that has long existed in corporate boardrooms: how to balance competing interests to ensure the success of the organization over the long term.

Pressure to Incorporate Stakeholder Interests

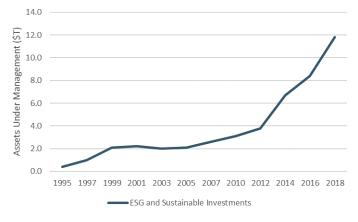
In 1970, economist Milton Friedman famously argued that a company's only social responsibility is to maximize shareholder value. He argued that corporate executives are employed by the owners of the firm (shareholders) and their obligation is to manage the business in accordance with the wishes of their employer—that is, to increase its value under the constraints of the law and accepted ethical standards. When other purposes are added to the equation, they require trading off this objective by diverting resources to a purpose that the owners of those resources have not approved, with the cost borne by shareholders through lower profit, customers through higher prices, and workers through lower wages and employment.¹

Despite Friedman's argument, pressure has grown on large, publicly traded firms to incorporate stakeholder interests into their long-term planning. Without providing an exhaustive list, **stakeholders** include employees of the firm, customers, suppliers, creditors, trade unions, local communities, and society at large. The interests of these groups are broad and include environmental sustainability, reduction in waste or pollution, higher wages, workplace equality, diversity, providing access to groups who cannot afford products or services, and being a responsible counterparty or local citizen. Because companies operate in different industries, stakeholders and stakeholder interests differ across corporations. When we talk about stakeholder interests, we generally refer to the most directly relevant issues—such as climate change for energy producers, product waste for goods manufacturers, or affordability for healthcare providers. In some cases, the social interest is assumed to be common across companies, one example being diversity.

Various labels have been applied over time to describe corporate and investor efforts to address stakeholder needs. These include **socially responsible investing (SRI)**, **corporate social responsibility (CSR)**, **and environmental**, **social**, **and governance** (**ESG**).

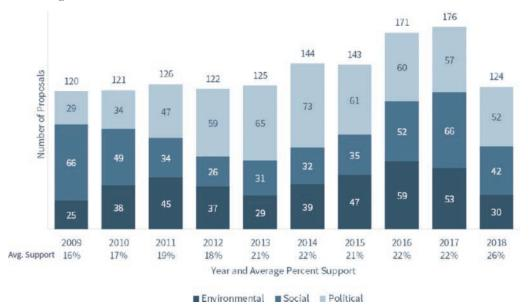
Pressure for corporations to address stakeholders' interests has come from multiple fronts:

• Money flowing into sustainable investment funds—In 1995, less than \$1 trillion was invested with money managers and institutional investors dedicated to sustainable, responsible, and impact investing in the U.S. By 2018, that number exceeded \$12 trillion (see Figure 13.1).²



Source: U.S. SIF Foundation, "Sustainable and Impact Investing—Sustainable Investing Basics (2018). **Figure 13.1** Sustainable and responsible investing in the U.S.

• **ESG-related proxy proposals**—The number of shareholder-sponsored proxy proposals relating to ESG considerations has generally increased in time and the percent of shares voted in favor of these proposals has also increased (see Figure 13.2).³



Note: The decline in shareholder-sponsored proxy proposals in 2018 was the result of higher direct engagement between companies and sponsoring shareholders.

Source: FactSet. Calculations by the authors in David F. Larcker, Brian Tayan, Vinay Trivedi, and Owen Wurzbacher, "Stakeholders and Shareholders: Are Executives Really 'Penny Wise and Pound Foolish' About ESG?"

Figure 13.2 Shareholder-sponsored proxy proposals on ESG-related topics.

- Institutional investors—Large institutional investors that had previously taken passive stances on ESG-related issues have become more assertive. For example, each of the "Big Three" index funds—BlackRock, Vanguard, and State Street Global Advisors—have engaged in advocacy campaigns in recent years to shape the governance practices of their portfolio companies in areas relating to social responsibility. (We discuss this more fully later.)
- **ESG metrics**—Data providers use survey data and publicly observable metrics to rate companies along a variety of stakeholder dimensions. This data is sold to institutional investors to inform investment decisions or is used in magazine rankings. Examples of data providers include MSCI, HIP ("Human Impact + Profit"), and TruValue Labs. Examples of published indices include Barron's 100 Most Sustainable Companies, Bloomberg Gender Equality Index, Ethisphere Institute's Most Ethical Companies, and Newsweek Top Green. The Sustainability Standards Board (SASB) has tried to standardize the reporting of these metrics. (We discuss ESG measurement more fully later and in Chapter 14.)
- **Employee activism**—Employees of some companies have become more vocal expressing their views to management on environmental or social issues. Social media and internal corporate communications platforms have facilitated this process. Employee activism has forced companies to change corporate policy, withdraw from commercial activities, and take public stances on societal issues about which the company might traditionally remain silent (see the following sidebar).

Employee Activism

Microsoft

In 2018, more than 100 employees protested the company's work with U.S. Immigration and Customs Enforcement (ICE), writing in a letter to management that "Microsoft must take an ethical stand and put children and families above profits." The company, which provided data processing and artificial intelligence capabilities to ICE, said that it was not aware of its products being used for unethical purposes. Still, it expressed "dismay" over U.S. immigration policy, and CEO Satya Nadella called certain border enforcement practices "cruel and abusive."⁴

Amazon

In 2019, more than 4,000 employees signed a letter to senior leadership calling on Amazon to take a more aggressive stance in combatting climate change. The letter asked management to make firm commitments to reduce its carbon footprint. It also asked the company to support a shareholder-sponsored proxy resolution on climate reporting. The company responded by highlighting initiatives underway to reduce carbon emissions in its distribution network. The company did not support the proxy resolution, which did not pass.⁵

Google

Over the years, Google has faced multiple instances of employee activism. In 2018, employees protested work the company performed for the U.S. Defense Department, causing Google not to renew the contract. That same year, employees staged a walkout over reports that Google had paid severance to senior executives accused of harassment. Workers have also engaged in internal debate on social and political topics, and some have protested speakers invited to speak in company offices. Google developed guidelines to moderate internal discussion groups, saying it would discipline employees whose discussions are "disruptive to a productive work environment."⁶

Of these sources, institutional investors have played a particularly prominent role promoting stakeholder interests. Beginning in 2014, Vanguard launched a program of direct engagement with portfolio companies to discuss governance-related topics. It dubbed this program "quiet diplomacy." Vanguard subsequently included ESG criteria in this effort.⁷ In 2017, State Street Global Advisors launched what it called the "Fearless Girl" campaign to advocate that its portfolio companies increase the number of women on their boards.⁸

BlackRock has been the most vocal of the Big Three investors to advocate that companies give greater consideration to stakeholder interests. For the last several years, BlackRock CEO Larry Fink has written an annual letter to the CEOs of the companies in BlackRock's investment portfolio, encouraging them to address a variety of stakeholder-related issues. In 2016, he advocated they lay out "a strategic framework for long-term value creation" and stated that "generating sustainable returns over time requires a sharper focus not only on governance, but also on environmental and social factors."⁹ The next year, he encouraged greater attention to "long-term sustainability" and discussed such topics as globalization, wage inequality, tax reform, and a more secure retirement system for workers.¹⁰ In 2018, he argued that a company needs to have a "sense of purpose" that

serves all stakeholders and that "to prosper over time, every company must not only deliver financial performance but also show how it makes a positive contribution to society."¹¹ In 2019, he argued that "purpose and profit are inextricably linked" and that purpose is "the animating force" to create stakeholder value.¹² In 2020, he announced that BlackRock was putting "sustainability at the center of our investment approach" and asked companies to disclose more information on their sustainability efforts, including climate change.¹³

Because of BlackRock's size and ownership stake, it is positioned to influence corporate practice: In 2018, it held more than 7 percent of the equity value of the Russell 3000 Index and had an ownership position greater than 5 percent in almost every company in the S&P 500 Index (see the following sidebar).¹⁴

Is BlackRock the New ISS?

The evidence presented in Chapter 12 demonstrates the influence that Institutional Investor Services (ISS) has on shareholder voting and corporate practices. Because of BlackRock's size and ownership position across U.S. companies, is BlackRock similarly positioned to influence corporate decision making?

In his 2020 letter, CEO Larry Fink makes clear that his firm "will be increasingly disposed to vote against management and board directors when companies are not making sufficient progress on sustainability-related disclosures and the business practices and plans underlying them."¹⁵

This advocacy raises several questions: How does BlackRock determine whether its advocacy stances on stakeholder issues are value increasing to shareholders? Does empirical evidence support this conclusion or is it driven by normative assumptions about how companies "should" behave? Are the company's advocacy positions consistent with its fiduciary responsibilities, given that it does not own shares in these companies itself but instead on behalf of beneficial owners? How should the views of the CEO of an investment company with more than \$7 trillion under management influence the voting behavior across a firm's entire investment portfolio?

Despite Fink's advocacy of stakeholder issues, the firm has made investments that conflict with some of the positions put forward in his annual letter. For example, in 2019, BlackRock invested in a \$12 billion inaugural bond offering by Saudi Arabian oil company Aramco, despite that company's contribution to carbon emissions. Of the bond offering, Fink said "We wanted [it] to be much bigger." Regarding investment in Saudi Arabia, he said, "The region is not perfect, no region is perfect. The fact that there are issues in the press doesn't tell me I should run from a place, it tells me we should run to a place."¹⁶

In response to pressure from these sources, more than 180 CEOs affiliated with the Business Roundtable agreed to revise the association's statement on the purpose of a corporation, to emphasize a commitment to all stakeholders and not just shareholders. According to the association:

Since 1978, Business Roundtable has periodically issued Principles of Corporate Governance that include language on the purpose of a corporation. Each version of that document issued since 1997 has stated that corporations exist principally to serve their shareholders. It has become clear that this language on corporate purpose does not accurately describe the ways in which we and our fellow CEOs endeavor every day to create value for all our stakeholders, whose long-term interests are inseparable.

Under the revised statement, association members commit to:

- Delivering value to our customers. We will further the tradition of American companies leading the way in meeting or exceeding customer expectations.
- Investing in our employees. This starts with compensating them fairly and providing important benefits. It also includes supporting them through training and education that help develop new skills for a rapidly changing world. We foster diversity and inclusion, dignity and respect.
- Dealing fairly and ethically with our suppliers. We are dedicated to serving as good partners to the other companies, large and small, that help us meet our missions.
- Supporting the communities in which we work. We respect the people in our communities and protect the environment by embracing sustainable practices across our businesses.
- Generating long-term value for shareholders, who provide the capital that allows companies to invest, grow and innovate. We are committed to transparency and effective engagement with shareholders.¹⁷

We discuss the implications of this commitment next.

Legal and Economic Implications

It is not clear what tangible impact a commitment to stakeholders has on the manner in which a corporate director advises and oversees management and the corporation. Fiduciary duty under Delaware law requires that shareholder considerations be primary. The adoption of ESG-related principles does not change this.¹⁸ According to Delaware Supreme Court Chief Justice Leo E. Strine, Jr:

[A] clear-eyed look at the law of corporations in Delaware reveals that, within the limits of their discretion, directors must make stockholder welfare their sole end, and that other interests may be taken into consideration only as a means of promoting stockholder welfare.^{19}

Similarly, former Chancellor William B. Chandler III of the Delaware Court of Chancery wrote:

I cannot accept as valid ... a corporate policy that specifically, clearly and admittedly seeks not to maximize the economic value of a for-profit Delaware corporation for the benefit of its shareholders.²⁰

Nevertheless, Delaware law does allow stakeholder considerations to be taken into account to the extent that they protect the value of a firm or decrease its long-term risk. According to Skadden Arps:

The shareholder primacy path does not preclude a for-profit company from taking social issues into account in the conduct of its business. What is required to stay on the path is that the company's consideration of those social issues have a sufficient nexus to shareholder welfare and value maximization.²¹

In evaluating a stakeholder's need, the board is expected to gather reasonably available material, evaluate the costs and benefits, and make a decision in a disinterested manner in the best economic interest of shareholders—just as it does all other business decisions. The board's decision then falls under protection of the business judgment rule.²²

As such, it is not clear that the board of a company that explicitly adopts ESG-related principles can or would make substantially different economic decisions than a corporation that does not. In order for a board to make a decision that reduces economic outcomes for shareholders to benefit other stakeholders, a fundamental change to corporate law would have to occur. (Some politicians have advocated such a change.)²³ If the decision does not reduce outcomes, then it could be argued that the decision-making framework of a board that adopts ESG-related principles is no different than the standard decision-making framework that directors currently and have historically employed. ESG is just a different strategic approach to achieving similar economic ends. (The Business Roundtable statement cited earlier appears to walk this line when it says that the long-term interests of shareholders and stakeholders are inseparable. Many ESG-related initiatives also appear to walk this line. See the following sidebar.)

Is It Really ESG?

Corporations tout public initiatives to demonstrate their commitment to environmental and social issues. Many initiatives, however, are closely aligned with the company's existing business model. Are these examples of management willing to invest in costly initiatives to address a stakeholder need, or do they represent decisions under a standard framework to increase shareholder value by mitigating potential risk?

The Coca-Cola Company

In 2018, Coke announced a sustainability initiative called "World Without Waste." The company, which has been criticized by environmental groups for generating plastic waste, set a goal of collecting and recycling the equivalent of 100 percent of its packaging by 2030. According to its CEO, "The world has a packaging problem—and like all companies, we have a responsibility to help solve it."²⁴

Republic Services

In 2019, management company Republic Services announced aggressive goals to reduce its climate footprint, reduce waste, and increase safety and charitable giving as part of its 2030 Sustainability Goals.²⁵ The company has been recognized by third-party rating associations for its progress on these measures.²⁶ According to its CEO, "We actually think so much about this that we formed an additional committee in our board of directors called sustainability and corporate responsibility to look at things like sustainability, things like safety, things like environmental impact. ... Sustainability matters, and we think it's good for business, and our customers are telling us that they will pay more for a company that actually takes this seriously."²⁷

Gilead

Like many pharmaceutical companies, Gilead offers a payment assistance program to make the company's products affordable to low-income patients. In 2013, the company received approval to market and sell Sovaldi, the world's first treatment to cure Hepatitis C.²⁸ Under Gilead's payment assistance program, "Most eligible patients will pay no more than \$5 per co-pay."²⁹ The list price of the drug charged to payment providers, however, was \$1,000 per pill, or \$85,000 for the full regimen.

Corporate executives need to make rational strategic and investment decisions for both the short and long term.³⁰ The debate about the importance of ESG hinges on the time horizon that public company executives use to make those investment decisions (and, by extension, the board of directors that approves those decisions). ESG advocates contend that companies, motivated by compensation incentives and shareholder activism, are too short-term oriented and do not make sufficient investment in important stakeholder groups (such as employees, customers, suppliers, or environmental preservation) because they are overly focused on quarterly profit maximization to increase the current share price. As a result, their business model is presumed to be unsustainable: At some point in the future, this lack of investment will either lead to a deterioration in performance or contribute to a societal ill that the company is forced to redress through government action (an **externality**).³¹ An important assumption underlying these claims is that shareholders do not notice the damage being done to the company today and will bid the stock price up based on current earnings without accurately pricing in the long-term risk created by foregone investment.

The solution to the problem, when framed this way, is to create more sustainable companies. This explains in part the advocacy of BlackRock and its emphasis on "sustainable, long-term growth."³² It also explains the support for ESG-related initiatives by prominent corporate law firms such as Wachtell, Lipton, Rosen & Katz, which urges companies to reject a "short-term myopic approach" and embrace "sustainable improvements ... [that] systematically increase rather than undermine long-term economic prosperity and social welfare."³³

Unfortunately for those who want to resolve the issue, robust empirical evidence does not exist to evaluate the claim of whether CEOs are too short-term oriented. (We discuss the viewpoints of executives and directors on this question in the next section.) Denis (2019) reviewed research evidence on shareholder investment horizon, shareholder activism, corporate investment, and shareholder reaction to corporate investment over a three-decade period and concluded that "there is little systematic evidence to suggest that short-termism is a pervasive problem plaguing U.S. companies."³⁴

Ioannou and Serafeim (2019) found that sustainability initiatives are adopted first by market leaders and then spread over time to become common industry practice. Sustainability initiatives contribute most positively to corporate performance when environmental and social issues are relatively more important in the industry. They concluded that sustainability initiatives are strategic choices.³⁵

The impact of a stakeholder orientation on corporate governance is also uncertain. Jensen (2002) argued that stakeholder theory allows managers to design their own objective functions and run firms in their own interests. That is, a stakeholder orientation has the potential to increase agency costs by replacing a measurable objective (shareholder value) with a less measurable objective (stakeholder value). ³⁶ Mehrotra and Morck (2017) argued that shareholder value maximization constitutes a bright line to evaluate performance, "whereas stakeholder welfare maximization is an ill-defined charge … that gives self-interested insiders broader scope for private benefits extraction." ³⁷ Similarly, Bebchuk and Tallarita (2020) contended that a stakeholder orientation insulates management from shareholders, reduces accountability (by lessening financial performance as a disciplining mechanism), and harms economic performance. They concluded that a stakeholder orientation has the potential to be costly to shareholders, stakeholders, and society alike, and counterproductive to the objective of advancing the very interests that ESG advocates embrace.³⁸

Note, these are theoretical arguments. It is likely that companies that adopt a stakeholder orientation do so out of a variety of motives and experience a variety of outcomes from their initiatives. The impact of *requiring* a stakeholder orientation on all firms through a change to corporate law, however, is likely negative. We return to this question at the end of the chapter.

Director and CEO Views on Stakeholders

We have seen the pressures that companies face to adopt stakeholder-friendly initiatives and the legal and economic implications of these initiatives. What are the viewpoints of corporate directors and executives on this issue? Survey data suggests that they embrace the concepts behind advancing stakeholder interests and generally are satisfied with the decisions their companies make to address stakeholder needs within the constraints of maximizing shareholder value.

A survey of corporate directors from PricewaterhouseCoopers found that many directors accept, at least in part, the concept of a stakeholder orientation. Four out of five directors believe that social purpose and corporate profitability are not mutually exclusive. Three-quarters believe that companies should have a social purpose. A lower but still significant percentage (58 percent) believe that stakeholder needs should be prioritized alongside shareholder needs in making company decisions.

Many directors also believe stakeholder needs should be incorporated—again, in part—into strategic planning and investment. Approximately half believe ESG-related issues should be part of strategic formulation. Slightly more than half (57 percent) say they should be part of the company's risk management framework. However, as we discussed in Chapter 3, corporate directors believe that some of the external focus on ESG is excessive. Approximately 60 percent believe shareholder focus on board diversity is excessive, 56 percent that the focus on environmental sustainability is excessive, and 47 percent that the focus on corporate social responsibility is excessive.³⁹

Corporate executives also appear to embrace the concept of addressing stakeholder needs and claim that they currently do so as part of their long-term planning. They do not agree that increasing shareholder value requires that stakeholder needs be ignored or disregarded.⁴⁰ A 2019 survey of more than 200 CEOs and CFOs of companies in the S&P 1500 Index found that almost 90 percent believe stakeholder interests are critical to their long-term planning. Furthermore, very few (23 percent) believe that shareholder interests; instead most (77 percent) believe that shareholder interests are only slightly more important or that some level of parity exists between the two. Almost all (96 percent) are satisfied with the job their company does to meet the interests of their most important stakeholders.

The most surprising result of this survey is that very few executives accept the central premise that incorporating a stakeholder orientation into corporate planning requires a trade-off between short-term costs and long-term benefits. In fact, only 12 percent of CEOs and CFOs hold such a view. Instead, most believe *either* that investing in ESG-related initiatives is costly in both the short and long terms (37 percent)—in which case it is not worth doing at their company—*or* that ESG initiatives are beneficial in both the short and long terms (28 percent)—in which case the decision requires no trade-off and is not difficult to make.⁴¹

Finally, many CEOs and CFOs do not believe their largest investors see stakeholder considerations as being in conflict with their financial interests as owners (see the following sidebar).⁴²

These are perception data, but they suggest that in the eyes of corporate decision makers, most companies try to strike an appropriate balance in pursuing shareholder value without imposing harm or cost on stakeholders. Most companies believe they are sustainable.

BlackRock Speaks. Does Anyone Listen?

Earlier in the chapter, we described the advocacy efforts of BlackRock CEO Larry Fink who urged companies to pay greater attention to the "long-term sustainability" of their businesses. What is the reaction of CEOs?

A 2019 survey by the Rock Center for Corporate Governance at Stanford University found that 67 percent of CEOs report receiving Larry Fink's letter. Sixty-eight percent agree with the ideas expressed in his letter—in particular, the notion that companies have an obligation to address broad economic and social issues. Half discussed this letter with the board. However, almost none (87 percent) say the letter led them to evaluate or implement new ESG initiatives.⁴²

These results do not necessarily suggest that shareholders like BlackRock are ineffective in their advocacy efforts. Dimson, Karakas, and Li (2015) studied shareholder engagement activity over the ten-year period 1999–2009. They found that successful engagement on environmental and social issues is followed by positive abnormal returns; unsuccessful engagement has no impact on returns. It is interesting to note that the rate of successful engagement in the study (18 percent) is not significantly different from the percent of CEOs motivated by Fink's letter (13 percent).⁴³

ESG Metrics and Disclosure

The absence of reliable reporting metrics is a considerable obstacle to assessing the degree to which a company invests in stakeholder initiatives and to measuring their effectiveness. A 2020 survey by the National Association of Corporate Directors (NACD) found that lack of uniform disclosure standards was the single greatest challenge directors face in providing oversight of ESG matters. If directors, who have access to nonpublic information, struggle with this challenge, then external observers no doubt struggle even more so. To increase transparency, some companies are disclosing information about their stakeholder-related initiatives through supplemental reports to their required financial disclosure. Examples include:

- **Sustainability report**—A report that describes the economic, environmental, and social impact of a company's activities, and describes the link between corporate strategy and sustainable outcomes.
- **Human capital report**—A report that includes qualitative and quantitative information about a company's workforce, critical skills and expertise requirements, workforce development initiatives, diversity initiatives, training, human resource policies and practices, and trends within the company.
- **Climate change impact report**—A report that enumerates the potential impact of climate change on a company's governance, strategy, and risk management including metrics and targets to assess and management climate-change risk. These reports are often developed in accordance with the recommended guidelines of the Financial Stability Board Task Force Recommendations (TCFD).⁴⁴

In addition to these, some companies voluntarily disclose ESG-related initiatives in the annual proxy. The NACD reports that approximately 23 percent of Russell 3000 companies make a statement on sustainability in their proxy statement, 6 percent on human capital management, and 6 percent on climate change. ⁴⁵ ESG disclosure is more prevalent among large corporations. For example, Ernst & Young found that half of the Fortune 100 voluntarily highlight workplace diversity initiatives, and between a quarter and third highlight workplace compensation, culture initiatives, or workplace health and safety initiatives. ⁴⁶ Some companies disclose the use of ESG-related metrics in their executive compensation programs (see the following sidebar).

ESG Disclosure

Chevron: Corporate Responsibility Report

Chevron's corporate responsibility report provides an overview and metrics about its ESG initiatives:

- **Environment:** Protecting the environment, addressing climate change, and managing water resources
- **Social:** Valuing diversity and inclusion, creating prosperity, contributing to the United Nations sustainable development goals, and respecting human rights
- **Governance:** Getting results the right way, prioritizing our culture and operational excellence, operating safely and reliably, and engaging our stakeholders

Examples of performance data in the report include greenhouse gas emissions, water usage, gender and ethnic diversity at different levels of the organization, and safety data.

IBM: Proxy Disclosure on Climate Risk

"IBM considers risks as identified by the Financial Stability Board Task Force on Climate-related Financial Disclosures (TCFD) in its risk management process. IBM senior management assesses the significance of environmental and climaterelated risks. In addition, they manage these risks and provide regular updates to the Board and to the Directors and Corporate Governance Committee. Furthermore, IBM has established internal objectives and targets for energy conservation, procurement of renewable energy, carbon dioxide (CO2) emissions reduction and other key environmental performance indicators. Performance against these objectives and targets is routinely monitored, and results are reviewed annually by the Board's Directors and Corporate Governance Committee. Details on IBM's performance against key environmental performance indicators can be found in our annual IBM and the Environment Report."⁴⁷

Clorox: Proxy Disclosure on Product Sustainability

"We strive to be a leader in responsible product stewardship with a focus on progressive actions to enhance the practices of our company and the consumer packaged goods industry overall.

- We surpassed our product sustainability goal two years early, having made sustainability improvements to 58% of our product portfolio versus our goal of 50% by 2020.
- Across our portfolio, 92% of our primary packaging is recyclable and 85% of our domestic retail sales volume carries the How2Recycle label.
- We've eliminated 100% of polyvinyl chloride (PVC) in our U.S. packaging and are on track to achieve our goal to eliminate PVC in packaging globally by the end of 2020.
- In May 2019, leaders from our Burt's Bees and Glad businesses participated in the inaugural Ocean Plastics Leadership Summit, a forum for developing innovative solutions to the causes of plastic waste.
- Our new IGNITE Strategy furthers our commitment to sustainable products and packaging and includes goals of reducing virgin packaging by 50%, and using 100% recyclable, reusable or compostable packaging and also plastic post-consumer recycled content in packaging."⁴⁸

Vermilion Energy: Sustainability Skills Matrix

Vermilion Energy lists the experiences required for sustainability oversight and highlights how the skills and experiences of each director map to these requirements.

Environment: Greenhouse gas emissions, air quality, waste and wastewater management, ecological impacts, renewable energy

"Larry J. MacDonald: As Chief Operating Officer of Anderson Exploration, had direct responsibility for health, safety and environment, including cold bitumen production; helped initiate an experimental project to re-inject produced sand into existing wells."

Social and human capital: Human rights and indigenous relations, community relations and development, employee health and safety, people management, labor rights

"Robert B. Michaleski: As CEO of Pembina, was responsible for human resources, corporate philanthropy, community engagement and Indigenous relations; personal volunteering as Co-Chair of the Energy section of United Way Cabinet for three years, and a member of United Way Board of Directors for five years, including role as Chair."⁴⁹

Microsoft: Executive Compensation

Microsoft assigns a 33.3 percent weight to the achievement of culture and organizational leadership goals in awarding executive bonuses.

"Mr. Nadella continued to demonstrate his commitment to evolve Microsoft culture, where his successes include achieving aspirational goals for diversity goals in hiring and retention. In fiscal year 2019, nearly 80% of employees and managers surveyed indicated they understand how to leverage a new core priority for inclusion to contribute towards building a more diverse and inclusive workplace. Moreover, 90% of employees said their managers created an inclusive environment. Work remains to be done to provide additional training and resources for the Company's mid-level managers and address the needs of the millennial workforce.

Surveys of employee sentiment and Senior Leadership Team feedback show strong support for Mr. Nadella's cultural push for One Microsoft and Growth Mindset initiatives." 50

A lack of rigorous, quantitative, and uniform metrics makes it difficult to assess the quality of stakeholder-related efforts across large samples of companies. Without uniform metrics, companies effectively can choose what variables to report and how to calculate them.

To address this challenge, a nonprofit organization called the **Sustainability Accounting Standards Board (SASB)** developed a set of standards for companies to make consistent and comparable disclosure about ESG-related issues. These standards are organized into five dimensions: environment, social capital, human capital, business model and innovation, and leadership and governance. Each dimension is further organized into three to seven general-issue categories. Additionally, SASB provides a materiality map to identify the dimensions and general-issue categories that are relevant to each industry. For example, the general-issue category "greenhouse gas emissions" is considered material to the transportation industry but the category "water and wastewater management" is not.⁵¹

SASB standards are therefore tailored to each industry and, as a result, a sustainability report compiled by a company in the commercial banking industry would include different metrics from one compiled by the casinos and gaming industry. A commercial bank SASB report includes metrics and disclosure language on financial inclusion through the availability of lending and savings products in underserved communities. ⁵² By contrast, the casino SASB report includes metrics on responsible gaming.⁵³

Despite the similarity of its name to the Financial Accounting Standards Board (FASB) and International Accounting Standards Boards (IASB) that develop the accounting standards used to prepare public financial statements, SASB standards are not officially endorsed by the SEC. As a result, few companies include SASB metrics in their Form 10-K disclosure. Instead, companies that report SASB metrics do so through separate sustainability reports on their website.⁵⁴

Furthermore, sustainability metrics are generally not audited by a public accounting firm. In some instances, companies will engage independent third-party organizations to certify their report, although the verification procedures of these organizations are not overseen by Public Company Accounting Oversight Board (PBAOC).⁵⁵ As a result, some shareholder groups are skeptical of the quality of the ESG-related information they receive from companies. PricewaterhouseCoopers found that only 29 percent of investors are confident in the quality of ESG disclosure.⁵⁶

The research on sustainability reporting is mixed. Christensen, Hail, and Luez (2019) provided a literature review on corporate social responsibility (CSR) reporting. They found that CSR information can benefit capital markets through greater liquidity, lower

cost of capital, and better capital allocation. At the same time, CSR disclosure might also be associated with higher litigation risk. The authors found large variations in disclosure (length and quality) across firms, which likely reflect heterogeneity in firms' business activities, the materiality of CSR to firms' activities, and the perceived cost and benefits of disclosure. Because most CSR initiatives and disclosure are voluntary, it is difficult to measure the impact of these on performance and valuation. The authors concluded that mandatory CSR reporting standards "have the potential to improve information to investors and other stakeholders" but the "net effects of a CSR mandate are not a priori obvious."⁵⁷

External Assessment of ESG

Shareholder and stakeholder demand to better understand corporate ESG initiatives has spawned a cottage industry of third-party organizations that publish rankings and ratings of companies on various environmental and social dimensions. Examples of rankings include:

- **Bloomberg Gender-Equality Index**—Measures how companies "invest in women in the workplace, the supply chain, and in the communities in which they operate."⁵⁸
- Corporate Responsibility Magazine Best Corporate Citizens—"Recognizes outstanding environmental, social and governance (ESG) transparency and performance among the 1,000 largest U.S. public companies."⁵⁹
- *Ethisphere Institute* Most Ethical Companies—"Recognizes [companies] for setting the global standards of business integrity and corporate citizenship."⁶⁰
- *Fortune* Best Workplaces for Diversity—Ranks companies that "create inclusive cultures for women and people of all genders, people of color, LGBTQ people, employees who are Boomers or older, and people who have disabilities."⁶¹
- *Newsweek* Green— Compiles "environmental performance assessments of the world's largest publicly traded companies."

Examples of ratings include:

- **FTSE Russell**—"Allows investors to understand a company's exposure to, and management of, ESG issues in multiple dimensions."⁶²
- HIP Investor Ratings—"Derived from quantitative performance measures that demonstrate positive social, environmental and economic outcomes. Higher HIP Ratings also correlate with lower future risk and greater future return potential."⁶³

- **MSCI ESG**—"Helps investors identify environmental, social and governance (ESG) risks and opportunities within their portfolio."⁶⁴
- **Sustainalytics**—"Helps investors identify and understand financially material ESG risks at the security and portfolio level."⁶⁵
- **TruValue Labs**—"Applies artificial intelligence to uncover opportunities and risks hidden in massive volumes of unstructured data, including real ESG behavior that has a material impact on company value."⁶⁶

These ranking and rating organizations employ diverse methodologies. Some rely on information publicly disclosed in financial statements or sustainability reports. Some rely on proprietary surveys distributed to the company or its employees. Others incorporate information derived from the media and event-related press releases. Multiple sources of information are sometimes combined to arrive at the assessment.

We examine the methodologies of selected firms and the predictability of their ratings in greater detail in the next chapter. However, several issues are worth noting here. The first one is the availability of information. Disclosure of ESG data is primarily voluntary, and more information is available about large corporations than small ones—because of their more extensive disclosure practices, larger investor relations departments, and greater media coverage. As such, an ESG rating firm must determine how to evaluate companies with different disclosure practices.

The second issue is how to assign weightings to ESG dimensions to generate an overall score. The concept of ESG includes a broad array of somewhat disparate environmental, social, and ethical issues. A ranking such as the *Bloomberg* Gender Equality Index makes an assessment of one ESG dimension and so weightings are less of an issue. *Corporate Responsibility Magazine* Best Corporate Citizens, on the other hand, takes a broad view and has to decide how to incorporate difficult-to-relate variables into a single outcome. This includes a determination of how to compute an overall score when an individual data element is not publicly available.

The third challenge is materiality. As discussed earlier in reference to SASB standards, various ESG dimensions have different relevance to different industries. How should the environmental stewardship of an energy or manufacturing company be compared to that of a technology or service company, given their different exposure to environmental challenges (carbon emissions, pollution, waste, and so on)? Should a company be compared only against its industry peers to determine which ones handle the matter better, or can companies in different industries be compared against each other?

Each ranking or rating firm makes choices on these questions. Because of this, the ratings assigned to companies vary considerably depending on the firm that assigns them. For example, MSCI gives Tesla Motors one of its highest ratings for environmental performance, but FTSE Russell gives Tesla a low score on environment because the FTSE Russell model does not take into account emissions from a company's cars and only includes emissions from its factories. FTSE also penalizes Tesla in its social rankings because Tesla discloses little information about its practices, whereas MSCI assumes that if a company does not disclose information on a dimension that its performance is in line with industry averages. In another example, Sustainalytics gives ExxonMobil a relatively high ranking because it puts a 40 percent weight on social issues whereas MSCI ranks it lower because it puts a 17 percent weight on social issues.⁶⁷

Still, on average, we see that large U.S. companies tend to receive high scores across providers. Whether this is due to greater availability of information about these firms, their willingness to engage with rating providers to supplement information, their embrace of and willingness to invest in stakeholder initiatives, or methodological biases by the rating firms is not known.

An analysis of 11 prominent rankings of companies based on environmental, climaterelated, human rights, gender, diversity, and social responsibility factors shows that 68 percent of the Fortune 100 companies are recognized on at least one ESG list. The combined market value of these companies is \$9.4 trillion, which comprises 84 percent of the market value of the entire Fortune 100. Cisco Systems appears on the most lists (eight); Microsoft on seven; and Bank of America, HP, Procter & Gamble, and Prudential Financial each appear on six lists. Even companies that are widely criticized by advocacy groups for their business practices are rated highly by third-party observers for ESG factors. For example, Chevron appears on the Dow Jones sustainability index and the Forbes list of best corporate citizens. Walmart is on Bloomberg's gender equality Index. Comcast is on DiversityInc's top 50 corporations for diversity. General Electric is named to Ethisphere Institute's list of most ethical companies. (Perhaps unexpectedly, Berkshire Hathaway is not named to this list nor does it appear on any of the 11 lists reviewed. See Table 13.1.⁶⁸)

Forbes Fortune Best Best Workplace Corporate Workplace Citizens for Diversity	x		х	x					
Forbes Best Corporate Citizens	х	x		x	х	х	х	х	х
Ethisphere Forbes Most Best Ethical Corpora		x			х	х			
	х	x	х	x			x	x	х
DiversityInc Dow Jones Sustainability					х	x	х	x	x
Corporate Responsibility	x	x	x	x	X	x	x	x	x
4	x		x	x					
CDP – Corporate Water Knights Mos Management Sustainable A List		x							
	х	x	x						x
Bloomberg CDP - Gender Climate Equality Change A List	х		x		х	х	х	x	
Barron's Bloombe Most Gender Sustainable Equality	Х	х		x	х	х			
Companies Barron's Most Sustainal	Cisco Systems	Microsoft	Bank of America	HP	Procter & Gamble	Prudential Financial	AT&T	General Motors	Johnson & Johnson
# Lists	×	-1	9				5		

 Table 13.1
 Fortune 100 Companies Appearing on the Most ESG Rankings

# Lists	Companies	Barron's Bloomber Most Gender Sustainable Equality	Bloomberg Gender Equality		CDP – CDP – Corporate Climate Water Knights Mosl Change Management Sustainable A List A List	Corporate Knights Most Sustainable	Corporate Corporate Knights Most Responsibility Sustainable	DiversityInc Dow Jones Sustainability	Dow Jones Ethisp Sustainability Most Ethica	Ethisphere Forbes Most Best Ethical Corpor	Forbes Best Corporate Citizens	Forbes Fortune Best Best Corporate Workplace Citizens for Diversity
4	3M						x		х		х	x
	Allstate							Х	Х	Х	х	
	Anthem							Х	Х	Х	х	
	Best Buy	х		х			x		Х			
	Citigroup	х	х				x		х			
	CVS Health		х				х	Х	Х			
	Goldman Sachs		x	x			x		х			
	Intel						x		х	х	х	
	MetLife		х			Х			Х		х	
	PepsiCo	х					х			Х	х	
	UPS	х		Х			х				х	
# of For on List	# of Fortune 100 on List	11	20	10	લ્ય	сı	34	19	29	13	38	10

Based on rankings published between 2017 and 2019.

Source: Loosey-Goosey Governance (2019).

Research generally shows a modest relation between sustainability scores and firm performance and risk. Lins, Servaes, and Tamayo (2017) studied the performance of companies with high CSR scores during the financial crisis. They found that firms with high CSR ratings from MSCI experienced higher returns, profitability, growth, and sales per employee than firms with low ratings. However, there were no significant associations between CSR rating and performance in the periods before or after the crisis. ⁶⁹ Deng, Kang, and Low (2013) studied the relation between CSR and firm value by examining stock price returns around acquisition announcements. They found modest evidence that firms with high CSR ratings exhibit higher announcement returns and higher long-term operating performance post-acquisition. Performance differences were largely the result of below-average performance.⁷⁰ Ferrell, Liang, and Renneboog (2016) studied the relations between CSR, agency problems, and firm value. They found that firms with low agency problems have higher MSCI ratings. They also found a positive association between firms with both low agency problems and high MSCI ratings and firm value.⁷¹

Margolis, Elfenbein, and Walsh (2009) conducted a meta-analysis of the research on CSR and firm performance. Their sample included 251 studies between 1972 and 2007. They found a small, positive association between CSR and performance but also that the positive association declines throughout the measurement period (that is, the effects of CSR were stronger in earlier studies and less so in later studies). They concluded:

After thirty-five years of research, the preponderance of evidence indicates a mildly positive relationship between corporate social performance and corporate financial performance. The overall average effect ... across all studies is statistically significant, but, on an absolute basis, it is small.⁷²

Finally, Gerard (2018) conducted a literature review on the relation between ESG scores and stock and bond price performance. He found that high ESG scores are related to higher profitability and firm value. He also found that positive performance differentials observed in the 1990s decreased in the early 2000s and disappeared in the 2010s, suggesting that any financial benefit of ESG is priced into securities markets.⁷³

In general, research on ESG suffers from a problem of causality. Does a commitment to environmental or social goals make a company more profitable, or are more profitable companies able to spend more on these activities?

Despite pressure on companies to engage in ESG-related activities and corporate efforts to disclose their commitment to these initiatives, our ability to assess ESG quality remains limited. Inconsistent metrics, voluntary disclosure, and lack of comparability across firms account for much of the problem. Furthermore, it is not clear that the metrics that third-party firms develop to measure companies on ESG dimensions are accurate or reliable. (We turn to this question in the next chapter.)

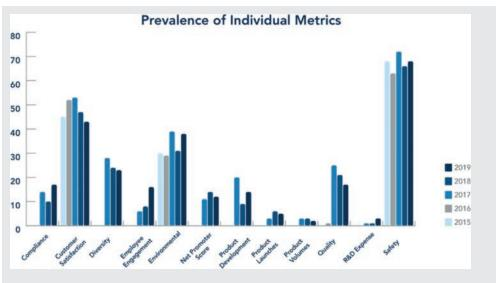
As such, requiring all companies to incorporate a stakeholder orientation into their corporate planning—beyond the extent to which they already do so—would likely have unintended consequences with the potential to harm shareholders, employees, and outside stakeholders alike. Governance systems today—with an emphasis on shareholder returns, accountability of management to a board of directors, clearly defined performance metrics, and a capital market that disciplines companies for poor performance—might have their shortcomings, but the objective nature of stock price and operating returns are effective gauges for measuring performance and risk.

One solution (and one which many companies currently embrace) is to include ESG factors as key performance indicators in the same manner as other qualitative or nonfinancial information is used today to measure performance and award compensation—such as customer satisfaction, employee engagement, and product innovation (see the following sidebar). This gives discretion to companies and allows their shareholders and stakeholders to advocate for the adoption of policies most relevant and tailored to their situation and interests. It does not solve the problem of comparability of metrics across companies, particularly when a company chooses not to disclose proprietary information for competitive reasons, but it lessens the risk that management is held accountable to measures without a proven correlation to value, thereby weakening board oversight. (An interesting, related question is whether CEO activism—the practice of CEOs taking a personal stance on social, environmental, or political issues—is in the interest of a company. See the subsequent sidebar.)

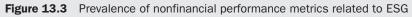
The greatest challenge, and greatest opportunity, for ESG advocates is to incorporate a stakeholder orientation within a shareholder mandate, without disrupting the positive benefits that the current system accrues to shareholders and stakeholders alike.

ESG Compensation Incentives

According to Glass Lewis, 35 percent of S&P 500 companies use ESG-related metrics in their executive compensation programs, primarily in their short-term rather than long-term bonus plans. This statistic is somewhat misleading in that Glass Lewis categorizes metrics such as safety, customer satisfaction, and production waste management that historically have been considered nonfinancial operating metrics as ESG metrics.⁷⁴ According to Equilar, the overall prevalence of nonfinancial metrics has not increased over the last five years.⁷⁵ This raises the question of whether ESG-related metrics in compensation plans are serious goals or window dressing (see Figure 13.3).



Source: Equilar



Examples of ESG-related metrics in the annual bonus include the following:

Clorox

Clorox ties the annual bonus of named executive officers to corporate ESG initiatives relating to diversity, packaging, and environmental goals:

- "We have exceeded the 20% reduction goals we set in our 2020 Strategy for greenhouse gas emissions (33% reduction), solid-waste-to-landfill (21% reduction), and water use (21% reduction).
- "We have cut energy usage by 18% and are on track to meet our reduction goal by the end of 2020.
- "100% of our Glad facilities worldwide achieved zero waste-to-landfill status in the 2019 fiscal year, bringing our total to 13 global company sites versus our goal of 10."⁷⁶

The company does not disclose the weighting of ESG targets in the overall bonus calculation.

Alcoa

"We continued to link 30% of our incentive compensation goals to non-financial metrics relating to sustainability—safety, gender representation in the workforce, and reductions in greenhouse gas emissions due to process improvements."⁷⁷

Walmart

"The performance evaluation of each of our NEOs and most other management associates includes performance with respect to culture, diversity, and inclusion. The [compensation committee] considers performance evaluations, along with other factors, when making pay decisions. Additionally, any associate's annual cash incentive payment may be reduced by up to 30% if they engage in behavior inconsistent with our discrimination and harassment policies."⁷⁸

Are these difficult targets? How much would the board reduce an incentive award if the CEO achieved revenue, earnings, and other operating metrics but did not meet an ESG objective?

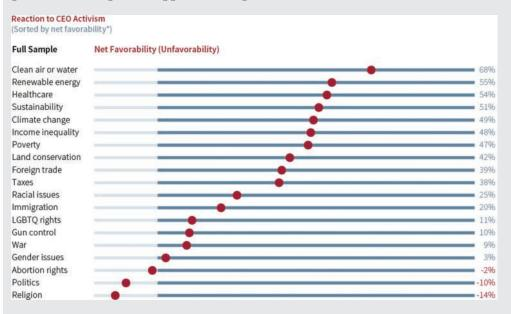
CEO Activism

In recent years, we have seen CEOs take a personal stance on social, environmental or political issues. Examples include the following:

- Apple CEO's opposition to Indiana's religious freedom law on the basis that it was discriminatory to gay rights.⁷⁹
- Citigroup CEO's restriction on financing to companies that sell certain categories of firearms. 80
- Costco CEO's call for an increase in the federal minimum wage.⁸¹
- Goldman Sachs CEO's criticism of U.S. immigration policy.⁸²
- NRG Energy CEO's call for a tax on carbon emissions.⁸³
- Salesforce CEO's advocacy for the homeless.⁸⁴
- Starbucks CEO's activism on race relations.⁸⁵

One review found that CEOs are most likely to take a public stance on diversity, including gender, racial, or sexual-orientation diversity or equality. They are next most likely to take public positions on environmental matters, followed by immigration and human rights, other social issues, and politics. Still, the overall rate of CEO activism is low (between 4 and 12 percent of CEOs), and incidents of CEO activism are concentrated among the largest U.S. companies.⁸⁶

CEO activism raises several questions. One is whether it is appropriate for a CEO to leverage their public position to advocate for an issue that might be divisive to their shareholders, employees, or customers. A second question is whether a board should intervene if the public expression of a personal belief has the potential to impact the company's reputation or performance. A third is how to distinguish between a company's official position on an ESG-related issue and a CEO's personal belief. Research shows that CEO activism can be a double-edged sword. A 2019 survey found that, by a two-to-one margin, the public believes CEOs should use their position to advocate on ESG issues. The public's view of advocacy, however, varies considerably by topic. They are most in favor of advocacy about the environment, healthcare, poverty, and taxes. Support is more mixed about diversity and equality. Contentious issues—such as gun control and abortion—and politics and religion garner the least public support (see Figure 13.4).⁸⁷



Note: Net favorability calculated as the percent of respondents who select "thank you for speaking up" minus the percent of respondents who select "keep your mouth shut." Excludes respondents who select "no opinion."

Source: 2018 CEO Activism Survey, Stanford Survey Series (October 2018).

Figure 13.4 Public reaction to CEO activism by topic

The survey found that Americans claim to change their purchasing behavior depending on their agreement with an activist CEO's position. In a warning to companies, respondents are significantly more likely to remember products they stopped using or use less because of the position the CEO took than products they started using or use more. Specifically, 35 percent of the public could think of a product or service they use less, while only 20 percent could think of a product they use more.

If true, this suggests that CEOs who take positions to build loyalty with employees, customers, or constituents might also inadvertently alienate segments of these populations.

The actual impact of CEO activism on purchase behavior is essentially unknown. Chatterji and Toffel (2018) found that CEO activism can "increase consumers' intentions to purchase the company's products" but only to the degree that there is "alignment between the CEO's message and individuals' policy preferences."⁸⁸ Korschun, Aggarwal, Rafieian, and Swain (2016) found that CEO activism is viewed positively by consumers if the company is considered "values-oriented" but negatively otherwise. The authors argue that the impact of CEO activism on purchase behavior is driven by the degree of "perceived corporate hypocrisy."⁸⁹

Endnotes

- 1. He stipulated that value maximization is to be pursued under the constraints of the law and ethical standards. See Milton Friedman, "The Social Responsibility of Business Is to Increase Its Profits," *New York Times Magazine* (September 13, 1970).
- US SIF Foundation, "Sustainable and Impact Investing—Sustainable Investing Basics" (2018). Accessed March 24, 2020. See www.ussif.org/files/2018%20Infographic%20overview%20(1). pdf.
- 3. Data from Factset, calculations by authors. See David F. Larcker, Brian Tayan, Vinay Trivedi, and Owen Wurzbacher, "Stakeholders and Shareholders: Are Executives Really 'Penny Wise and Pound Foolish' About ESG?" Stanford Closer Look Series (July 2019). See www.gsb. stanford.edu/faculty-research/publications/stakeholders-shareholders-are-executives-really-penny-wise-pound.
- Sheera Frenkel, ""Zero Tolerance' Roils the Workplace," New York Times (June 20, 2018, Late Edition – Final):1. Also see Sheera Frenkel, "Employees Confront Microsoft's Chief over Contract with ICE," New York Times (July 27, Late Edition – Final): B. 3.
- Karen Wiese, "Employees Push Amazon to Do More on Climate," New York Times (April 11, 2019). Also see Amazon Inc., Form DEF 14A, filed with the Securities and Exchange Commission April 11, 2019.
- 6. Daisuke Wakabayashi, and Scott Shane, "Google to Quit Pentagon Work That Riled," at end of Staff *New York Times* (June 2, 2018, Final Edition). Also see Kate Conger, Daisuke Wakabayashi, and Katie Benner, "Google Workers Plan Walkout to Protest Harassment Culture," *New York Times* (November 1, 2018 Late Edition Final): 1; See Kirsten Grind and Douglas MacMillan, "Political Arguments Consume Google —The Tech Giant Struggles to Tame a Workplace Culture of Nonstop Debate," *Wall Street Journal* (May 2, 2018): A.1. See Douglas MacMillan, "Google Reins in Workplace Debate," *Wall Street Journal* (June 28, 2018): B.1.
- The Vanguard Group, Inc., "Vanguard's Responsible Investment Policy" (2020). Accessed April 2, 2020. See https://about.vanguard.com/investment-stewardship/principles-policies/.

- State Street Corporation, "State Street Global Advisors Calls on 3,500 Companies Representing More Than \$30 Trillion in Market Capitalization to Increase Number of Women on Corporate Boards" (March 10, 2017, press release). Accessed March 2, 2020. See https://newsroom.statestreet.com/press-release/corporate/state-street-global-advisorscalls-3500-companies-representing-more-30-tri-0.
- 9. Larry Fink, "Larry Fink's 2016 Letter to CEOs," BlackRock, Inc. (2016). Annual letter to CEOs by Mr. Larry Fink, Founder, Chairman, and CEO of BlackRock, Inc. Accessed April 2, 2020. See www.blackrock.com/corporate/investor-relations/2016-larry-fink-ceo-letter.
- Larry Fink, "Larry Fink's 2017 Letter to CEOs," BlackRock, Inc. (2017). Annual letter to CEOs by Mr. Larry Fink, Founder, Chairman, and CEO of BlackRock, Inc. Accessed April 2, 2020. See www.blackrock.com/corporate/investor-relations/2017-larry-fink-ceo-letter.
- 11. Larry Fink, "Larry Fink's 2018 Letter to CEOs: A Sense of Purpose," BlackRock, Inc. (2018). Annual letter to CEOs by Mr. Larry Fink, Founder, Chairman, and CEO of BlackRock, Inc. Accessed April 2, 2020. See www.blackrock.com/corporate/investor-relations/2018-larry-finkceo-letter.
- 12. Larry Fink, "Larry Fink's 2019 Letter to CEOs, Purpose and Profit," BlackRock, Inc. (2019). Annual letter to CEOs by Mr. Larry Fink, Founder, Chairman, and CEO of BlackRock, Inc. Accessed April 2, 2020. See www.blackrock.com/corporate/investor-relations/2019-larry-finkceo-letter.
- Larry Fink," A Fundamental Reshaping of Finance," Letter to CEOs," BlackRock, Inc. (2020). Annual letter to CEOs by Mr. Larry Fink, Founder, Chairman, and CEO of BlackRock, Inc. Accessed April 2, 2020. See www.blackrock.com/corporate/investor-relations/larry-fink-ceoletter.
- 14. Lucian A. Bebchuk and Scott Hirst, "The Specter of the Giant Three," *Boston University Law Review* 99 (2019): 721–741.
- 15. Larry Fink (2020).
- Zainab Fattah and Abeer Abu Omar, "BlackRock to Open Saudi Office as Fink Scouts for Mideast Deals" *Bloomberg L.P.* (April 24, 2019). Accessed April 2, 2020. See www.bloomberg.com/news/articles/2019-04-24/blackrock-s-fink-sees-large-opportunitiesin-mideast-post-aramco.
- 17. Business Roundtable, "Our Commitment" (2019). Accessed April 2, 2020. See https://opportunity.businessroundtable.org/ourcommitment/.
- 18. Peter Atkins, Marc Gerber, and Edward Micheletti, "Social Responsibility and Enlightened Shareholder Primacy: Views from the Courtroom and Boardroom," Skadden, Arps, Slate, Meagher & Flom LLP (February 21, 2019). As posted on the Harvard Law School Forum on Corporate Governance. Accessed October 24, 2019. See https://corpgov.law.harvard.edu/ 2019/02/21/social-responsibility-and-enlightened-shareholder-primacy-views-from-thecourtroom-and-boardroom/.
- 19. Ibid.
- 20. Ibid.
- 21. Ibid.

- 22. Also see Martin Lipton, "Stakeholder Governance—Some Legal Points," Wachtell, Lipton, Rosen & Katz (September 20, 2019). As posted on the Harvard Law School Forum on Corporate Governance. Accessed September 19, 2019. See https://corpgov.law.harvard.edu/ 2019/09/20/stakeholder-governance-some-legal-points/.
- 23. In 2018, Sen. Elizabeth Warren of Massachusetts proposed federal regulation that would require the federal charter of large corporations and provide that corporate directors consider the interests of all major stakeholders—not only shareholders—in company decisions. Her proposal would also require employee representation on public boards, limit political contributions, and place broad restrictions on equity grants to executives and directors. See Elizabeth Warren, "Companies Shouldn't Be Accountable Only to Shareholders," *Wall Street Journal* (August 15, 2017, Eastern edition): A.17.
- 24. The Coca-Cola Company, "The Coca-Cola Company Announces New Global Vision to Help Create a World Without Waste," *Business Wire* (January 19, 2018). Accessed April 3, 2020. See www.businesswire.com/news/home/20180119005104/en/.
- 25. Republic Services Inc., "2018 Sustainability Report" (2018). Accessed April 3, 2020. See www. republicservices.com/cms/documents/sustainability_reports/2018SustainabilityReport.pdf.
- Republic Services Inc. News Release, "Republic Services Recognized on CDP "A List" for Taking Lead on Climate Change," *PRNewswire* (January 21, 2020). See http://media. republicservices.com/2020-01-21-Republic-Services-Recognized-on-CDP-A-List-for-Taking-Lead-on-Climate-Change.
- 27. Conference Call Transcript, "Republic Services Inc. at Raymond James Institutional Investors Conference —Final," *CQ FD Disclosure* (March 8, 2016). Accessed September 21, 2018. See factiva.com.
- 28. Gilead Sciences Inc. press release, "U.S. Food and Drug Administration Approves Gilead's Sovaldi[™] (Sofosbuvir) for the Treatment of Chronic Hepatitis C," *Business Wire* (December 06, 2013). Accessed April 3, 2020. www.gilead.com/news-and-press/press-room/press-releases/2013/12/us-food-and-drug-administration-approves-gileads-sovaldi-sofosbuvir-for-the-treatment-of-chronic-hepatitis-c.
- 29. Gilead Sciences Inc., "Gilead Patient Assistance Programs" (2020). Accessed April 3, 2020. See www.gilead.com/purpose/medication-access/us-patient-access.
- 30. The content in this section is adapted with permission from David F. Larcker and Brian Tayan, "Loosey-Goosey Governance," Stanford Closer Look Series (October 2019). See www.gsb.stanford.edu/faculty-research/publications/loosey-goosey-governance.
- 31. Economists refer to this as an externality problem. An externality is the cost of a commercial activity that is not incorporated in the cost of goods or services provided and is borne by third parties. Externalities are generally redressed through taxation, lawsuits, or regulatory intervention.
- 32. Larry Fink (2018).
- 33. Martin Lipton, Steven A. Rosenblum, Sabastian V. Niles, Sara J. Lewis, and Kisho Watanabe, in collaboration with Michael Drexler, "The New Paradigm: A Roadmap for an Implicit Corporate Governance Partnership Between Corporations and Investors to Achieve Sustainable Long-Term Investment and Growth," World Economic Forum (September 2, 2016). Accessed October 24, 2019. See www.shareholderforum.com/access/Library/20181214_WLRK-Thoughts.pdf.

- David J. Denis, "Is Managerial Myopia a Persistent Governance Problem?" Journal of Applied Corporate Finance 31 (Summer 2019):74–80.
- Ioannis Ioannou and George Serafeim, "Corporate Sustainability: A Strategy?" Social Science Research Network (January 1, 2019); Harvard Business School Accounting & Management Unit Working Paper No. 19-065. Accessed March 31, 2020. See https://ssrn.com/abstract=3312191.
- Michael C. Jensen, "Value Maximization, Stakeholder Theory, and the Corporate Objective Function," *Business Ethics Quarterly* 12 (2002): 235–256.
- Vikas Mehrotra and Randall Morck, "Governance and Stakeholders," Social Science Research Network (June 2017). NBER Working Paper No. w23460. Accessed August 28, 2017. See https://ssrn.com/abstract=2980548.
- Lucian A. Bebchuk and Roberto Tallarita, "The Illusory Promise of Stakeholder Governance," Social Science Research Network (February 26, 2020). Accessed April 3, 2020. See https://ssrn.com/abstract=3544978.
- PricewaterhouseCoopers LLC, "PwC's 2019 Annual Corporate Directors Survey" (2019). Accessed October 10, 2019. See www.pwc.com/us/en/services/governance-insights-center/ library/annual-corporate-directors-survey.html.
- 40. The remainder believe ESG-related initiatives have little financial impact one way or the other.
- 41. David F. Larcker, Brian Tayan, Vinay Trivedi, and Owen Wurzbacher, "2019 Survey on Shareholder versus Stakeholder Interests," Rock Center for Corporate Governance at Stanford University, Stanford CGRI Survey Series (July 2019). See www.gsb.stanford.edu/sites/gsb/files/ publication-pdf/survey-shareholder-versus-stakeholder-interests-2019.pdf. Also see David F. Larcker, Brian Tayan, Vinay Trivedi, and Owen Wurzbacher, "Stakeholders and Shareholders: Are Executives Really 'Penny Wise and Pound Foolish' about ESG?" Stanford Closer Look Series (July 2019). See www.gsb.stanford.edu/faculty-research/publications/stakeholdersshareholders-are-executives-really-penny-wise-pound.
- 42. Ibid.
- Elroy Dimson, Oğuzhan Karakaş, and Li Xi, "Active Ownership," *Review of Financial Studies* 28 (December 2015): 3225–3268.
- Ernst & Young, "Reporting Climate Change Risk," EYGM Limited (2017). Accessed April 6, 2020. See www.ey.com/Publication/vwLUAssets/ey-at-reporting-climate-change-risk-2017/\$FILE/ey-reporting-climate-change-risk.pdf.
- 45. National Association of Corporate Directors, "Fall 2019: ESG Disclosure in Proxy Statements Report," Insights (November 13, 2019). Accessed April 6, 2020. See www.nacdonline.org/.
- 46. Ernst & Young, "How and Why Human Capital Disclosures Are Evolving," EY Center for Board Matters. Accessed April 6, 2020. See https://assets.ey.com/content/dam/ey-sites/ey-com/ en_us/topics/cbm/ey-how-and-why-human-capital-disclosures-are-evolving.pdf.
- 47. International Business Machines Corporation, Form DEF 14A, filed with the Securities and Exchange Commission March 9, 2020.
- 48. The Clorox Company, Form DEF 14A, filed with the Securities and Exchange Commission October 2, 2019.
- Vermillion Energy, Form 6K, filed with the Securities and Exchange Commission March 24, 2020.

- 50. David F. Larcker and Brian Tayan, "Diversity in the C-Suite: The Dismal State of Diversity Among Fortune 100 Senior Executives," Stanford Closer Look Series (April 2020). See www.gsb.stanford.edu/faculty-research/publications/diversity-c-suite. Also see Microsoft Inc., Form DEF 14A, filed with the Securities and Exchange Commission October 16, 2019.
- Sustainability Accounting Standards Board, "SASB Materiality Map®" (2018). Accessed April 6, 2020. See https://materiality.sasb.org/.
- 52. Sustainability Accounting Standards Board, "Commercial Banks: Sustainability Accounting Standard," Financial Sector (October 2018). Accessed April 6, 2020. See sasb.org.
- 53. Sustainability Accounting Standards Board, Casinos and Gaming," Sustainability Accounting Standard," Services Sector (October 2018). Accessed April 6, 2020. See sasb.org.
- 54. Tom Riesenberg and Alan Beller, "Sustainability Accounting Standards and SEC Filings," Harvard Law School Forum on Corporate Governance (June 5, 2019). Accessed April 6, 2020. See https://corpgov.law.harvard.edu/2019/06/05/sustainability-accounting-standards-and-sec-filings/.
- Jill M. D'Aquila, "The Current State of Sustainability Reporting: Work in Progress," *The CPA Journal*, New York State Society of Certified Public Accountants (July 2018). Accessed April 6, 2020. See www.cpajournal.com/2018/07/30/the-current-state-of-sustainability-reporting/.
- The Portal for Sustainability Reporting, "Investors, Corporates, and ESG: Bridging the Gap," as sourced from PwC (October 27, 2016). Accessed April 6, 2020. See www.sustainabilityreports.com/investors-corporates-and-esg-bridging-the-gap/.
- 57. Hans Bonde Christensen, Luzi Hail, and Christian Leuz, "Adoption of CSR and Sustainability Reporting Standards: Economic Analysis and Review," *Social Science Research Network* (July 27, 2019), European Corporate Governance Institute - Finance Working Paper No. 623/2019. See https://ssrn.com/abstract=3427748.
- Bloomberg L.P., "Bloomberg Gender-Equality Index" (2019). Accessed January 23, 2019. See www.bloomberg.com/gei/key-findings.
- 3BL Association, "3BL Media's 100 Best Corporate Citizens" (2020). Accessed April 7, 2020. See www.3blassociation.com/100-best-corporate-citizens; also see 3BL Media, "100 Best Corporate Citizens 2018," *Corporate Responsibility Magazine* (Summer 2018). Accessed April 7, 2020. See www.3blassociation.com/insights/2018-100-best-corporate-citizens.
- 60. Ethisphere Institute, "Ethisphere Announces the 2020 World's Most Ethical Companies," (February 25, 2020). Accessed April 7, 2020. See www.worldsmostethicalcompanies.com/ ?_hstc=222959556.d46da1734d11a04e3bc7de43eeb44ba3.1588368855719.1588368855719.1588368855719.18_hsc=222959556.1.1588368855719&_hsfp=2317744967. Also see Ethisphere Institute, "Ethisphere Announces 132 World's Most Ethical Companies® for 2020," (2020). Accessed April 7, 2020. See www.worldsmostethicalcompanies.com/#methodology.
- Fortune Media IP Limited, "The 100 Best Workplaces for Diversity: Methodology" (2019). Accessed April 7, 2020. See https://fortune.com/best-workplaces-for-diversity/#methodology.
- FTSE Russell 2020, "ESG Ratings" (2020). Accessed April 7, 2020. See www.ftserussell.com/ data/sustainability-and-esg-data/esg-ratings.
- 63. HIP Investor Inc., "HIP Investor Impact Ratings & Portal" (2020). Accessed April 7, 2020. See https://hipinvestor.com/hip-impact-ratings/.

- MSCI Inc., "MSCI ESG Ratings" (2019). Accessed April 7, 2020. See www.msci.com/ documents/1296102/15233886/MSCI-ESG-Ratings-Brochure-cbr-en.pdf/7fb1ae78-6825-63cd-5b84-f4a411171d34.
- 65. Sustainalytics, "ESG Ratings & Research" (2020). Accessed April 7, 2020. See www.sustainalytics.com/esg-ratings/.
- 66. Truvalue Labs, "ESG Data," (2020). Accessed April 7, 2020. See www.truvaluelabs.com/.
- James Mackintosh, "Streetwise: Social, Environmental Investment Scores Diverge," Wall Street Journal (September 18, 2018): B.1.
- 68. Loosey-Goosey Governance (2019).
- Karl V. Lins, Henri Servaes, and Ane Tamayo, "Social Capital, Trust, and Firm Performance: The Value of Corporate Social Responsibility during the Financial Crisis," *Journal of Finance* 72 (2017): 1785–1824.
- Xin Deng, Jun-koo Kang, and Buen Sin Low, "Corporate social responsibility and stakeholder value maximization: Evidence from mergers," *Journal of Financial Economics* 110 (October 2013): 87–109.
- Allen Ferrell, Hao Liang, and Luc Renneboog, "Socially Responsible Firms," *Journal of Financial Economics* 122 (2016): 585–606.
- 72. Joshua D. Margolis, Hillary Anger Elfenbein, and James P. Walsh, "Does It Pay to Be Good... And Does It Matter? A Meta-Analysis of the Relationship between Corporate Social and Financial Performance," *Social Science Research Network* (March 1, 2009). Accessed February 25, 2019. See https://ssrn.com/abstract=1866371.
- Bruno Gerard, "ESG and Socially Responsible Investment: A Critical Review," Social Science Research Network (December 28, 2018). Accessed February 25, 2019. See https://ssrn.com/ abstract=3309650.
- Glass Lewis, "Sustainability Metrics in U.S. Executive Compensation" (2018). Accessed April 8, 2020. See https://www.glasslewis.com.
- Connor Doyle, "Performance Metrics: Accelerating the Stakeholder Model," Equilar Inc. (November 4, 2019). Accessed April 9, 2020. See https://www.equilar.com/blogs/ 430-accelerating-the-stakeholder-model.html.
- 76. The Clorox Company, Form DEF 14A, filed with the Securities and Exchange Commission October 2, 2019.
- 77. Alcoa Corporation, Form DEF 14A, filed with the Securities and Exchange Commission March 19, 2020.
- Walmart Inc, Form DEF 14A, filed with the Securities and Exchange Commission April 23, 2020.
- Edwin Chan, "Apple's Cook Joins Tech CEOs in Blasting Indiana Religious Freedom Law," *Reuters* (March 27, 2015).
- 80. Andrew Ross Sorkin, "Citi's Bold Action on Guns Maps a Course for Wall St.," *New York Times* (Late Edition, March 27, 2018): B.1.
- 81. Annie Lowry, "Hold the Cheese: What happens when You Raise the Minimum Wage in a Down Economy?" *New York Times* (December 22, 2013): SM14.

- 82. Liz Hoffman, "Blankfein Assails Immigrant Curbs," Wall Street Journal (January 31, 2017).
- Brian Eckhouse and Mark Chediak, "NRG Backs Carbon Tax Amid Effort to Sell Clean-Energy Operations," *Bloomberg* (October 25, 2017).
- Taylor Telford, "A Tech Billionaire Donated \$30 Million to Try to Solve San Francisco's Homelessness Problem," Washington Post online (May 2, 2019).
- Lisa Baertlein and Bill Rigby, "Starbucks Brews Up Backlash with Debate on U.S. Race relations," *Reuters* News (March 18, 2015).
- David F. Larcker, Stephen A. Miles, Brian Tayan, and Kim Wright-Violich, "The Double-Edged Sword of CEO Activism," Stanford Closer Look Series (November 2018). See www.gsb.stanford.edu/faculty-research/publications/double-edged-sword-ceo-activism.
- David F. Larcker and Brian Tayan, "2018 CEO Activism Survey," Stanford Survey Series (October 2018). See www.gsb.stanford.edu/faculty-research/publications/2018-ceo-activismsurvey.
- Aaron K. Chatterji and Michael W. Toffel, "Assessing the Impact of CEO Activism," Social Science Research Network (October 2018). Accessed March 19, 2019. See https://ssrn.com/ abstract=2742209.
- 89. They cite Patagonia, the outdoor apparel company, as an example of a values-oriented company because it associates itself with conservation and environmental issues. They contrast this example with Footlocker, which does not associate itself with particular issues. See Daniel Korschun, Anubhav Aggarwal, Hoori Rafieian, and Scott Swain, "Taking a Stand: Consumer Response When Companies Get (or Don't Get) Involved," *Social Science Research Network* (July 2016). Accessed July 19, 2017. See https://srn.com/abstract=2806476.

Index

Numbers

\$1 Dollar CEOs, 226
737 MAX airliner, 266, 432
1940 Investment Company Act, 357, 366
2008 financial crisis, 174–175, 256–258

A

Abbott Laboratories, stock prices and CEO wealth, 255 Abercrombie & Fitch, pay differentials, 226 - 227abnormal accruals, 297-298 abnormal returns, 14-15 academic researchers, governance ratings systems corporate governance index, 434 E-Index, 436-439 G-Index, 434-436, 437-438 accountability, board evaluations, 97 accounting abnormal accruals, 297-298 AGR, 298 American Institute of Certified Public Accountants and Chartered Institute of Management Accountants, risk management, 174 audit committees, 286-287 audits. See audits country-specific standards, 24 disclosures, 299-300 dismissals, 309-310 estimates, 299-300 external audits, 299, 301 FASB, 29

IASB, 24 IFRS, 24-25 international corporate governance, 23-25 linguistic-based analysis, 298–299 manipulation agency costs and equity ownership, 260 - 261detecting, 297-299 principles-based accounting, 24-25 rules-based accounting, 24 SASB, 406 acquirers (bidders), 320 myopia, 330 unwanted acquirers, 341-344 acquisitions antitakeover defenses, 320 antitakeover protections, 320, 330 classified boards, 331, 335–337 incorporation, 337-339 poison pills (shareholder's rights plans), 331, 333-335 staggered boards, 331, 335-337 bargaining power, 330 diversification, 321 dual-class shares, 331, 339-341 financial synergies, 321 friendly acquisitions, 320 golden parachutes, 325, 326 hostile takeovers, 320, 328-329 impact of, 321 mergers, 320-325 proxy contests, 320 tender offers, 320 long-term value, 330 mergers, 321-325 compensation incentives, 322-324

empire building, 322–323 herding behavior, 322-323 hubris, 322–323 ownership changes, 321 reasons for, 321 targets, 320, 324-327 tin parachutes, 343 value, determining, 327-330 active advisors, outgoing CEO behaviors, 199 active CEOs, recruiting directors, 81–82 active investors, 352 activism activist hedge funds, 366-369 activist investors, 11, 359-361, 364-366 behind-the-scene activism, 364, 231-232, 415-417 employees, 394–395 individual activist investors, 364-366 activity levels, shareholders, 352 ad hoc committees, 60 advantage, organizational strategies, 152 advisors, financial services firm/investment advisor retention business model, 158–159 advisory capacity (boards of directors), 55 advisory directors, 83-84 Aegon, risk management, 173 AFL-CIO (American Federation of Labor and Congress of Industrial Organizations), proxy voting, 361-363 agency costs, 4 equity ownership, 259-260 accounting manipulation, 259-260 equity grant manipulation, 261–263 insider trading, 264–267 stock option backtrading, 262–263 insider trading, 264–269 agency problems, 4 family-controlled corporations, 450 nonprofit organizations, 466 agendas, boards of directors, 59 aggressors, outgoing CEO behaviors, 200 AGR (Accounting and Governance Risk), 298agreements, contractual, 216 AIG (American International Group), governance ratings, 432 Alcoa, ESG compensation incentives, 414 Allergan, hostile takeovers, 328–329 alphas, 14-15

Amazon CEO to employee pay differentials, 229 employee activism, 395 American Airlines, "extreme" compensation, 226 American Electric Power, CEO severance agreements, 204 American Institute of Certified Public Accountants and Chartered Institute of Management Accountants, risk management, 174Ameriprise Financial, compensation disclosures and risk management, 258-259 Amgen, shareholder feedback on executive compensation, 239 Analog Devices, recruiting directors, 87 analysts (UBS), HealthSouth Corp., 2 Anderson Exploitation, sustainability skills matrix, 405 Anglo-Saxon model, 31 annual bonuses, 215 annual incentives, 234-235 annual salaries, 215 antitakeover defenses, 320 antitakeover protections, 320, 330 classified boards, 331, 335-337 incorporation, 337-339 poison pills (shareholder's rights plans), 331, 333-335 staggered boards, 331, 335–337 venture-based companies, 457–458 Apple CEO activism, 415 "extreme" compensation, 226 appropriate/reasonable compensation, recruiting directors, 92–93 Aramco, stakeholder interests, 396 Arthur Andersen, structure of audit industry, 303 A-shares, 42 Ashton and employee representation, Joseph, 130 - 131assessing risk, 170 assets, target acquisitions, 325 Association of Certified Fraud Examiners, 7 audit committees, 61 external audits, 300 financial experts, 286 financial reporting, 285–286, 288 accounting quality, 286-287

internal controls, 287–288 transparency, 287 internal controls, 296-297 U.S. boards of directors, 112 auditor opinions, external audits, 301 audits auditor resignations, 309–310 Big Four audit firms, 302-305 dismissals. 309-310 external auditors as CFO, 307-308 HealthSouth Corp., 2 external audits, 299, 301 accounting estimates/disclosures, 299-300 audit committees, 300 auditor opinions, 301 fraud, 300-302 internal controls, 300 preparing for, 299 GAAS, 305 industry, structure of, 302–305 internal audits, risk management, 171 nonprofit organizations, 465 opinion shopping, 309-310 PCAOB, 305-306 quality of, 302 auditor dismissals, 309–310 auditor resignations, 309–310 auditor rotations, 308-310 external auditors as CFO, 307–308 GAAS, 305 opinion shopping, 309–310 PCAOB, 305-306 Sarbanes-Oxley Act of 2002, 305-307 structure of audit industry, 302–305 Aufischtstrat (supervisory board), 35 autovoting, 378 awards performance awards, 236–237 target awards, 233

B

B Corps (benefit corporations), 69–70 backgrounds, 184–185 backtrading stock options, 262–263 Bair and independence of boards of directors, Shelia, 57

Bank of America. CEO/chairman of the board separation, 114-115 banking boards of directors, 126-127 German corporate governance, 36 bankruptcies, 5 bargaining power, takeovers, 330 Bausch Health, hostile takeovers, 329 Bayer AG, entlastung (vote of discharge), 35–36 Becker, Gary, 5 behavioral discipline, managers, 21 behind-the-scene activism, 364 benchmarking executive compensation, 220 benefit corporations (B Corps), 69-70 benefits, 216, 237-238 Berkshire Hathaway, 450 Bernanke, Ben 2008 financial crisis, 257 stock prices and CEO wealth, 257 best practices Cadberry Committee Code of Best Practices, 32 - 34corporate governance, 12–13 testing, 474 bidders (acquirers), 320 myopia, 330 unwanted acquirers, 341–344 Big Four audit firms, 302–305 Binder, Alan 2008 financial crisis, 257 stock prices and CEO wealth, 257 black swans, 165 blackout periods, 264-267 BlackRock CEO views on stakeholders, 401-402 stakeholder interests, 395–396 blockholders, 354–356 Bloomberg Gender-Equality Index, 407 board evaluations, 96–98 board meetings, 58, 111 agendas, 59 NACD, 58-59 Sarbanes-Oxley Act of 2002, 58 boards of directors ad hoc committees, 60 advisory capacity, 55 advisory directors, 83-84 agendas, 59 attributes of, 112

audit committees, 61, 112 bankers, 126-127 benefit corporations (B Corps), 69–70 board meetings, 58, 111 business models, 162-164 busy directors, 131–133 CEOs, 57-58, 111 chairmen of the board/CEO separation, 113 - 116succession planning, 198–199, 201–202 chairmen of the board characteristics of, 113 independence, 111 role of, 113 classified boards, 64 codetermination, 129 committees creating, 61 fees, 91–92 meetings, 112 nominating committees, 62 compensation, 90-91 compensation committees, 61-62 constituencies, 68-69 contested elections, 65-66 current directors as CEOs, 202 D&O insurance policies, 74–75 data, sharing information, 59–60 directors duration of terms, 64 qualifications, 79-80 removing, 66, 98-102 women directors, 111, 138–139 disclosure obligations under securities laws, 71 dissident slate, 360-361 diversity, 136-137 elections, 64-66 employee representation, 129–131 ESG, 70-71 EVA, 94 evaluating, 96-98 executive sessions, 58, 116-117 federal securities laws, 73 fiduciary duties, 67-70, 72 Finance Committees, 63 financial experts, 127 first time directors, 111 governance committees, 62 groupthink, 136-137

HealthSouth Corp., 2 indemnification of directors, 73-74 independence, 56–57, 122–125 independent committees, 125–126 independent directors, 110–111, 113-119, 122-124 interactions, 62 interlocked (connected) boards of directors, 134 - 135lead directors, 58 lead independent directors, 116-119 legal enforcement, state corporate law, 72 legal obligations of directors, 66-70 management, 59-60 market for directors, 79–80 Netflix, 60 nominating committees, 62 nonprofit organizations, 463-465 nonshareholders duties to, 69 ESG, 70-71 observers, 83-84 operations, 57-60 outgoing CEOs, 89 outside (nonexecutive) directors, 119-121 overlapping committees, 135–136 oversight capacity, 55-56 ownership guidelines, 95-96 performance, 139–141, 162–164 performance-based director pay, 93–94 politically connected boards of directors, 127 - 128Principles of Corporate Governance, 55 private equity firms, 460–461 proxy contests, 360-361 Public Responsibility Committees, 63–64 quality of, 476 recruiting directors. See recruiting directors removing directors, 66, 98-102 Research Committees, 63 resignations, 99-100 responsibilities, 55–56 retirement, 111–112 Risk and Compliance Committees, 63 risk management, 172–174 SEC enforcement, 73 shareholders, duties to, 68-69 size of. 136 specialized committees, 62-64

staggered boards, 64 stakeholders, views on, 401-402 standing committees, 60 state corporate law, 72 structure of, 110–112 supplemental pay, 91 tokenism, 139 Toyota Motor Corp., 38 transparency, 60 uncontested director elections, majority voting, 371 venture-based companies, 454-455, 457 women directors, 111, 138-139 written consent, 58 Boehner and politically connected boards of directors, U.S. Speaker of the House John, 128 Boeing 737 MAX airliner, 267, 432 CEO succession planning, 198 governance ratings, 433 large-scale executive stock sales, 266 Bogle and context of governance systems, John, 477Bonthu and large-scale executive stock sales, Sudhakar, 267 bonuses, annual, 215 Bostock and unwanted acquirers (bidders), Roy, 343Bovespa, 45-46 "brain drain," CEOs, 183 Brazil Bovespa, 45–46 international corporate governance, 44–46 national governance structure, 44–46 Novo Mercado, 45-46 breaches, data, 175–176 Bristol-Myers Squibb, financial restatements, 293B-shares, 42 Buffett, Warren proxy advisory firms, 376-377 re-election of, 376-377 Bull-Dog Sauce, poison pills (shareholder's rights plans), 335 bullet-dodging, 263 Burt's Bees, product sustainability and proxy disclosures, 404 Bush and politically connected boards of directors, U.S. President George W., 128

business judgment rules, 72 business models, 155-156 boards of directors, 162–164 casual business models, 155, 161–162 development process, 156 fast-food chain/employee turnover business model, 156-158 KPI corporate performance metrics, 160–162 defined, 159 financial KPI, 160, 162 nonfinancial KPI, 160, 162 risk management, 166–169 **Business Roundtable** Principles of Corporate Governance, 397 stakeholder interests, 397 business setting factors, corporate governance, 19 busy directors, 131–133 buyouts (leveraged), private equity firms, 460

С

Cadberry Committee, Code of Best Practices, 32 - 34Calhoun and CEO "brain drain" to private equity firms, David, 184 CalPERS (California Public Employees' Retirement System), proxy voting, 361, 362-363 candor, duty of, 68 Canopy Growth, 128 capital market efficiency corporate discipline, 20 economic growth across countries, 20 family-controlled business groups, 20-22 foreign investments, 21 managerial behavior, 21 pricing, 19–20 capitulators, outgoing CEO behaviors, 200 care, duty of, 67 career/status benefits versus compensation, 225 Cargill, 450 CAS (Cost Accounting Standards), FAS/CAS pension adjustment, 234–235 cash flows, target acquisitions, 325 casual business models, 155, 161-162 Cavanagh and CEO "brain drain" to private equity firms, Michael, 183

central risk, risk management, 171 **CEOs** (Chief Executive Officers) \$1 Dollar CEOs, 226 activism, 415-417 backgrounds, 184–185 boards of directors, CEO role, 57-58 "brain drain," 183 chairmen of the board/CEO separation, 113 - 116compensation, 182-183, 186, 204-205 \$1 Dollar CEOs, 226 activism and CEO compensation, 231-232 annual incentives, 234-235 benefits, 237-238 compensation paid in United States, 221-222 competing theories on compensation, 242 controversy, 213 disclosures, 238-239 equity ownership, 251–258 "extreme" compensation, 225–226 Harley-Davidson, 223-224 long-term incentives, 235-237 management entrenchment, 228 mixing, 230-231 optimal contracting, 213 pay differentials, 226–229 pensions, 234-235 performance awards, 236–237 perquisites, 237–238 rent extraction, 213-214 say-or-pay policies, 239–242 shareholder feedback on compensation, 239-242 short-term incentives, 233–235 stealth compensation, 237–238 stock options, 236 stock prices and CEO wealth, 254–258 target awards, 233 theories, 213-214 tournament theory, 228 current directors as CEOs, 202 equity ownership, 251-253 experience, 184-185 factory firms, 185-186 failure, paying for, 204 firm performance, 186 ideal characteristics of, 186

labor market, 181–183 labor pools of talent, 184-186 misconduct, 190-191 newly appointed CEOs, 191-193 outgoing CEOs, positions on boards of directors. 89 paying for failure, 204 performance, 183, 186, 188-189 personality of, 186, 190–191, 476 private equity firms, 183 Push-Out Scores, 188-189 recruiting directors, 81-82 risk management, 166 severance agreements, 204–205 stakeholders, 401-402 succession planning. See succession planning talent development/retention, 183 tenure, 184, 205 turnover, 186-190 U.S. boards of directors, 111 CFOs (Chief Financial Officers), external auditors as, 307-308 CGQ (Corporate Governance Quotient), 428-429 chaebol (South Korea), 40-41 chairmen of the board CEO/chairman of the board separation, 113-116 characteristics of, 113 independence, 111 role of, 113 U.S. boards of directors, 111 Chandler III, William B., 397–398 Chapek and CEO succession planning, Bob, 196 Chattem, zero-cost collars, 270 Cheney and politically connected boards of directors, U.S. Vice President Richard, 128 Chesapeake Energy, pledging, 273–274 Chevron, corporate responsibility reports, 403-404 China A-shares, 42 B-shares, 42 Company Law of the People's Republic of China, The, 42 H-shares, 42 international corporate governance, 41–43 national governance structure, 41–43 publicly traded companies, 42

Chubb, benchmarking executive compensation, 220Cisco, Finance Committees, 63 Citigroup CEO activism, 415 clawbacks/deferred payouts, 217-218 class action lawsuits, 6 classified boards, 64, 331, 335-337 Clause 49, 43 clawbacks, 217-218, 261 climate change impact reports, 403 Clorox ESG compensation incentives, 414 proxy disclosures, product sustainability, 404 Coca-Cola Company, The ESG, 399 performance-based director pay, 93–94 re-election of Warren Buffett, 376-377 Code of Best Practices (Cadberry Committee), 32 - 34codetermination, 28, 129 Comcast, 450 committees ad hoc committees, 60 audit committees, 61, 112 accounting quality, 286–287 external audits, 300 financial experts, 286 financial reporting, 285–288 internal controls, 287-288, 296-297 transparency, 287 compensation committees, 61-62 COSO, risk management, 169–170 creating, 61 director committee fees, 91–92 Finance Committees, 63 governance committees, 62 independent committees, 125–126 nominating committees, 62 overlapping committees, 135–136 Public Responsibility Committees, 63-64 Research Committees, 63 Risk and Compliance Committees, 63 risk management, 172–173 specialized committees, 62–64 standing committees, 60 U.S. boards of directors, 111–112 Companies Acts, 31–32 Company Law of the People's Republic of China, The, 42

company size, executive compensation, 224 compensation \$1 Dollar CEOs, 226 activism and CEO compensation, 231-232 annual bonuses, 215 annual incentives, 234–235 annual salaries, 215 benchmarking, 220 benefits, 216, 237-238 CEOs. See CEOs (Chief Executive Officers), compensation clawbacks, 217-218 company size, 224 consultants, 221 contractual agreements, 216 contractual restrictions, 217-218 deferred payouts, 217–218 determining, 218–219 directorships, 90–91 disclosures, 224, 238-239, 258-259 earned (realizable) compensation, 223 employees, CEO to employee pay differentials, 229 ESG compensation incentives, 413–415 executive compensation. See executive compensation expected compensation, 223 "extreme" compensation, 225-226 hedging restrictions, 217 incentives ESG compensation incentives, 413–415 long-term incentives, 235-237 mergers, 322–325 levels of compensation, 221–226 long-term incentives, 235–237 management entrenchment, 228 market forces, 224-225 mixing, 230–231 nonprofit organizations, 464-466 oversight, 225 pay differentials among executives, 226-229 CEOs to employees, 229 peer groups, determining executive compensation, 218-219 pensions, 234-235 performance, 225 performance awards, 236-237 performance share awards, 216-217

performance shares (units), 216 perquisites, 216, 237-238 planning, 214–216 pledging restrictions, 217 private equity firms, 461 ratcheting effect, 219 realized compensation, 223 retirement, 216-218 "right" measure of pay, determining, 223–224 risk management, 258-259 say-or-pay policies, 239-242 shareholder feedback on executive compensation, 239-242 short-term incentives, 233-235 status/career benefits versus compensation, 225stealth compensation, 237-238 stocks ownership guidelines, 217 restricted stocks, 216 stock options, 215, 236 target awards, 233 tournament theory, 228 venture-based companies, 457 compensation committees, 61–62 Competitive Strategy, 153 compliance, Risk and Compliance Committees, 63 compliance risk, 167 comply-or-explain system, U.K. Corporate Governance Code, 34 composition, board evaluations, 97 Computer Associates, financial restatements, 293concerns, external audits, 301 connected (interlocked) boards of directors, 134 - 135Connecticut Retirement Plans and Trust Funds, pay differentials, 226–227 consent (written), boards of directors, 58 constituencies (boards of directors) nonshareholders duties to. 69 ESG, 70-71 shareholders, duties to, 68-69 consultants, compensation, 221 contested elections, 65-66 context, governance systems, 477 Continental Resources, pledging, 274

contracting, optimal, 213 contractual agreements, 216-218 control activities, risk management framework, 170controlled corporations, 340–341 conventionally independent, 123-124 COO (Chief Operating Officers), CEO succession planning, 195-196 Cook and "extreme" compensation, 226, Tim corporate control, market for, 319 acquisitions. See acquisitions mergers, 321-325. See mergers private equity firms, 322 takeovers. See takeovers corporate governance activist investors, 11 best practices, 12–13 business setting factors, 19 defined, 4, 8–9, 19 empirical research, interpreting, 14–15 ESG, 11 firm performance and corporate governance, 13 - 14"one-size-fits-all" approach, 12–13 as organizational discipline, 476-477 Principles of Corporate Governance (Business Roundtable), 397 private equity firms, 11 proxy advisory firms, 12 ratings. See ratings shareholders, 8-9 stakeholders, 8-9 standards, 9-12 Corporate Governance Code Japan, 40 United Kingdom, 34, 151, 374–375 Corporate Responsibility Magazine Best Corporate Citizens, 407 corporate strategies, 151 advantage, 152 boards of directors, 162-164 business models, 155–156 casual business models, 155, 161–162 development process, 156 fast-food chain/employee turnover business model, 156–158 financial services firm/investment advisor retention business model, 158–159 KPI, 159-162

defined, 152–153 development process, 153 environments, 153 implementation process, 154-156 markets, 152 mission statements, 151–152 performance KPI, 159-162 metrics, 160-162 resources, 153 scope, 152 stakeholders, 153 corporations. See also nonprofit organizations controlled corporations, 340–341 family-controlled corporations, 449 agency problems, 450 earnings, 452 largest family-controlled businesses in United States, 449–450 negative effects, 450–451 positive effects, 451 succession planning, 451–452 transparency, 452 performance. See performance responsibility reports, 403-404 shareholder democracies. See democracies, shareholder venture-based companies. See venture-based companies corruption international corporate governance, 23 legal systems, 23 COSO (Committee of Sponsoring Organizations), risk management, 169–170 cost, corporate performance, 161 Costco, CEO activism, 415 Covidien, recruiting directors, 87 credit ratings, 426-428 creditworthiness, 426 CSR (Corporate Social Responsibility), 392, 406-407, 412 cultural fit, CEOs, 194-195 cultural risk, 170–171 cultural/societal values codetermination, 28 Hofstede Model of Cultural Dimensions, 27 international corporate governance, 26–28 shareholder-centric view, 28, 31 stakeholder-centric view, 28, 37-39

cumulative voting, 65 current directors as CEOs, 202 Currie, John, 167 cybersecurity, 175–176

D

D&O insurance policies, 74–75 damages, paying, 72 data gathering, boards of directors, 59-60 theft, cybersecurity, 175-176 Day and risk management, Christina, 167 debt, target acquisitions, 325 decentralization, risk management, 170, 296 - 297deferred payouts, 217-218 Delaware Court of Chancery, 397–398 Dell Technologies, 450 Delta Airlines, hedging policies/disclosures, 272 democracies, shareholder corporate engagement, 371, 374–375 majority voting in uncontested director elections, 371 proxy access, 372 proxy advisory firms, 375–380 proxy voting, 372–374 dimension, corporate performance, 161 Dimon, Jamie, 183 Directors' Remuneration Report Regulations (United Kingdom), 35 directorships ad hoc committees, 60 advisory capacity, 55 advisory directors, 83–84 agendas, 59 attributes of, 112 audit committees, 61, 112 bankers, 126-127 benefit corporations (B Corps), 69–70 board meetings, 58–59, 111 busy directors, 131–133 CEOs, 57-58, 111 chairmen of the board/CEO separation, 113-116 succession planning, 198–199, 201–202 chairmen of the board CEO/chairman of the board separation, 113-116

characteristics of, 113 independence, 111 role of, 113 classified boards, 64 codetermination, 129 committee fees, 91-92 committee meetings, 112 compensation, 90-91 compensation committees, 61-62 constituencies, 68-69 contested elections, 65-66 creating committees, 61 current directors as CEOs, 202 D&O insurance policies, 74–75 data, sharing information, 59-60 disclosure obligations under securities laws, 71 dissident slate, 360–361 diversity, 136-137 duration of terms, 64 elections, 64-66 employee representation, 129–131 ESG, 70-71 EVA, 94 evaluating, 96–98 executive sessions, 58, 116-117 federal securities laws, 73 fiduciary duties, 67-70, 72 Finance Committees, 63 financial experts, 127 first time directors, 111 governance committees, 62 groupthink, 136–137 HealthSouth Corp., 2 indemnification of directors, 73-74 independence, 56–57, 122–125 independent committees, 125–126 independent directors, 110–111, 113-116, 122-124 interactions, 62 interlocked (connected) boards of directors, 134 - 135lead directors, 58 lead independent directors, 116–119 legal enforcement, state corporate law, 72 legal obligations of directors, 66–70 management, 59-60 market for directors, 79-80 Netflix. 60 nominating committees, 62

nonprofit organizations, 463-465 nonshareholders duties to, 69 ESG, 70-71 observers, 83-84 operations, 57-60 outgoing CEOs, 89 outside (nonexecutive) directors, 119-121 overlapping committees, 135–136 oversight capacity, 55–56 ownership guidelines, 95–96 performance, 93–94, 139–141, 162–164 politically connected boards of directors, 127 - 128Principles of Corporate Governance, 55 private equity firms, 460-461 proxy contests, 360-361 Public Responsibility Committees, 63-64 qualifications, 79-80 quality of, 476 recruiting directors. See recruiting directors removing directors, 66, 98–102 Research Committees, 63 resignations, 99–100 responsibilities, 55-56 retirement, 111-112 Risk and Compliance Committees, 63 SEC enforcement, 73 shareholders, duties to, 68-69 size of, 136 specialized committees, 62–64 staggered boards, 64 stakeholders, views on, 401-402 standing committees, 60 state corporate law, 72 structure of, 110–112 supplemental pay, 91 terms, duration of, 64 tokenism, 139 Toyota Motor Corp., 38 transparency, 60 uncontested director elections, majority voting, 371 venture-based companies, 454-455, 457 women directors, 111, 138–139 written consent, 58 discharge, vote of, 35–36 discipline, capital market efficiency corporate discipline, 20

managerial behavior, 21 disclosures accounting, 299-300 board of director obligations under securities laws, 71 compensation disclosures, 238-239, 258-259 director qualifications, 86-87 executive compensation, 224 hedging, 272 proxy disclosures climate risk, 404 product sustainability, 404 stakeholders, ESG, 403-407 dismissals, auditors, 309-310 Disney chairmen of the board, characteristics of, 113 state corporate law, 72 dissident slate, 360-361 diversification of acquisitions, 321 diversity boards of directors, 136-137 recruiting directors, 84-85 Dodd-Frank Wall Street Reform Act of 2010, 10, 30, 366 board of director elections, 66 clawbacks/deferred payouts, 217 executive compensation, 212-213 financial reporting, 288 hedging, 271 hedging restrictions, 217 proxy access, 372 risk management, 164–165 say-or-pay policies, executive compensation, 240uncontested director elections, majority voting, 371 donor support, nonprofit organizations, 466 Dow Chemical, removing directors, 100 Doyle and PVF, David, 271 dual-class shares, 65, 331, 339-341 Duke Energy, risk management, 173

Ε

earned (realizable) compensation, 223 earnings family-controlled corporations, 452 "massaging," 7 Economic Approach to Human Behavior (1976), The, 5

economic growth, international corporate governance, 20 economic implications of stakeholder commitments, 397-400 efficient capital markets corporate discipline, 20 economic growth across countries, 20 family-controlled business groups, 20-22 foreign investments, 21 managerial behavior, 21 pricing, 19-20 E-Index, 436-439 elections boards of directors, 64-66 contested elections, 65–66 Dodd-Frank Wall Street Reform Act of 2010, 66 proxy access, 66 Ellison and pledging, Larry, 274 emergency basis, CEO succession, 202 empire building, 322–323 empirical research, interpreting, 14–15 empirical tests, 14–15 employees activism, 394-395 boards of directors, representation in, 129 - 131compensation, CEO to employee pay differentials, 229 fast-food chain/employee turnover business model, 156–158 representation, German Code of Corporate Governance, 36 right of codetermination, 129 unions, employee representation, 130 - 131enforcement (regulatory), international corporate governance, 25–26 Enron, 1 accounting manipulation, 260 structure of audit industry, 303 enterprise risk, 171 entlastung (vote of discharge), 35-36 environments, organizational strategies, 153 Equifax data breaches, 176 large-scale executive stock sales, 267 Equilar, ownership guidelines, boards of directors, 95

equity control group profits, incorporation, 338 ownership, 251 private equity firms, 11, 322 Ernst & Young, HealthSouth Corp. audits, 2 ESG (Environmental, Social and Governance), 11, 70-71, 392, 398-399 CEO activism, 415-417 compensation incentives, 413-415 CSR ratings, 412 external assessments, 407-413 *Fortune* 500 companies, ESG rankings, 409-411 FTSE Russell ratings, 407 HIP Investor Ratings, 407 MSCI ESG, 408 ratings, 439 evaluating, 444–445 Fortune 500 companies, 409-411 HIP Investor Ratings, 407, 442 ISS E&S Disclosure QualityScore, 442-443 MSCI ESG, 408, 431, 434, 440-442 Sustainalytics, 408, 441–442 TruValue Labs, 408, 443 Vigeo Eiris, 442 SRI funds, 363-364 stakeholders disclosures, 403-407 metrics, 394, 402 proxy proposals, 393 Sustainalytics, 408 TruValue Labs, 408 estimates, accounting, 299-300 *Ethisphere Institute* Most Ethical Companies, 407Etsy, as a benefit corporation (B Corp), 69–70 EVA (Economic Value Added), director compensation, 94 evaluating boards of directors, 96-98 event identification, risk management framework, 169 event studies, 15 excess returns, 14-15 excessive risk taking, 256-257 exchange offers, 274-277 executive compensation, 211, 405, 475 \$1 Dollar CEOs, 226 2008 financial crisis, 256-258

activism and CEO compensation, 231-232 annual bonuses, 215 annual incentives, 234-235 annual salaries, 215 benchmarking, 220 benefits, 216, 237-238 clawbacks, 217-218 company size, 224 competing theories on compensation, 242 components of, 214-216 consultants, 221 contractual agreements, 216 contractual restrictions, 217-218 controversy, 212-213 deferred payouts, 217-218 determining, 218-219 disclosure of, 224 disclosures, 238-239 earned (realizable) compensation, 223 expected compensation, 223 "extreme" compensation, 225–226 Harley-Davidson, 223-224 hedging restrictions, 217 large-scale executive stock sales, 266-267 levels of compensation, 221-226 long-term incentives, 235–237 management entrenchment, 228 market forces, 224-225 mixing, 230–231 optimal contracting, 213 oversight, 225 pay differentials among executives, 226-229 CEOs to employees, 229 peer groups, determining executive compensation, 218-219 pensions, 234-235 performance, 225 awards, 236-237 share awards, 216-217 shares (units), 216 perquisites, 216, 237-238 planning, 214–216 pledging restrictions, 217 ratcheting effect, 219 realized compensation, 223 rent extraction, 213-214 retirement, 216-218 "right" measure of pay, determining, 223–224

say-or-pay policies, 239-242 shareholder feedback on compensation, 239 - 242short-term incentives, 233-235 status/career benefits versus compensation, 225 stealth compensation, 237-238 stocks ownership guidelines, 217 restricted stocks, 216 stock options, 215, 236 target awards, 233 theories, 213-214 tournament theory, 228 United States, 31 executive search firms, CEO succession planning, 203 executive sessions, 58, 116–117 Exelon, ComEd stock prices and CEO wealth, 255, 256 exercise backdating, 263 expected compensation, 223 experience, CEOs, 184-185, 200-201 expressed opinions (auditors), 301 external audits, 299, 301 accounting estimates/disclosures, 299-300 audit committees, 300 auditor opinions, 301 external auditors as CFO, 307-308 fraud, 300, 301-302 HealthSouth Corp., 2 internal controls, 300 preparing for, 299 external candidates, CEO succession planning, 193 - 195externalities, 399-400 "extreme" compensation, 225-226

F

factory firms, CEOs, 185–186 failures corporate governance Enron, 1 HealthSouth Corp., 1–3 international corporate governance, 4 self-interested behavior, 4–7 Tyco, 1 U.S. corporations, 4 WeWork, 3

paying for failure, 204 risk management, 170 fair value, stock repricing/exchange offers, 275 family-controlled business groups, international corporate governance, 20–22 family-controlled corporations, 449 agency problems, 450 earnings, 452 largest family-controlled businesses in United States, 449-450 negative effects, 450-451 positive effects, 451 succession planning, 451-452 transparency, 452 FASB (Financial Accounting Standards Board), 29 FAS/CAS pension adjustment, 234–235 fast-food chain/employee turnover business model, 156–158 FCPA (Foreign Corrupt Practices Act), 7 Federal Reserve, The, risk management, 168 federal securities laws, enforcement, 73 fees, director committee fees, 91-92 female directors, 111, 138-139 Fidelity proxy voting, 352, 358 shareholders, 352 fiduciary duties, boards of directors, 67, 72Fifth Third Bancorp, Risk and Compliance Committees, 63 Finance Committees, 63 financial crisis of 2008, 174-175, 256-258 financial experts boards of directors, 127 defined, 286 financial KPI (Key Performance Indicators), 160, 162financial reporting accounting abnormal accruals, 297-298 AGR. 298 audit committees, 286–287 detecting manipulation, 297–299 external audits, 299–302 linguistic-based analysis, 298-299 audit committees, 285-286, 288 accounting quality, 286–287 external audits, 300

internal controls, 287–288 transparency, 287 audits auditor resignations, 309–310 external auditors as CFO, 307-308 GAAS. 305 opinion shopping, 309–310 PCAOB, 305-306 audits, quality of, 302 auditor dismissals, 309–310 auditor resignations, 309-310 auditor rotations, 308–310 external auditors as CFO, 307-308 GAAS, 305 opinion shopping, 309–310 PCAOB, 305-306 Sarbanes-Oxley Act of 2002, 305–307 structure of audit industry, 302-305 decentralization and internal controls, 296 - 297dismissals, 309-310 external audits, 299, 301 accounting estimates/disclosures, 299-300 audit committees, 300 auditor opinions, 301 fraud, 300–302 internal controls, 300 preparing for, 299 financial restatements, 291-297 fraud, 296 non-GAAP metrics, 290-291 quality of, 288-290 whistleblowers, 288 financial restatements, 6, 291-297 financial risk, 166–167 financial services firm/investment advisor retention business model, 158–159 financial synergies, acquisitions, 321 Fink, Larry CEO views on stakeholders, 401-402 stakeholder interests, 395-396 firm performance CEO personality and, 186 corporate governance, 13–14 equity ownership, 251–253 first time directors, U.S. boards of directors, 111 focus of governance systems, 475-476

Ford Jr. and CEO succession planning, William, 198 Ford Motor Company, 198-199, 450 Foreign Corrupt Policies Act of 1977, audit committees, 287–288 foreign investments, international corporate governance, 21 Form N-PX, 357 Fortune Best Workplaces for Diversity, 407 Fortune 500 companies, ESG rankings, 409-411 fraud Association of Certified Fraud Examiners, 7 external audits, 300-302 financial restatements, 296 red flags, 7 free rider problem, 352 friendly acquisitions, 320 FTSE Russell ratings, 407

G

GAAS (Generally Accepted Auditing Standards), 305 Gamble and large-scale executive stock sales, John, 267 Geithner, Timothy 2008 financial crisis, 257 stock prices and CEO wealth, 257 Genchi Genbutsu. 38 General Board of Pension and Health Benefits of the United Methodist Church, behind-thescene activism, 364 General Mills Public Responsibility Committees, 63-64 stock prices and CEO wealth, 254, 255 General Motors, employee representation, 130 - 131Gephardt and CEO succession planning, Richard, 199 Germany Aufischtstrat (supervisory board), 35 banking, corporate governance, 36 codetermination, 28 employee representation, 36 entlastung (vote of discharge), 35–36 globalization, 37 international corporate governance, 35-37

national governance structure, 35-37 shareholders, 36 Vorstand (management board), 35 Gilead, ESG, 399 G-Index, 434-436, 438-439 Glad, product sustainability, proxy disclosures, 404 Glass Lewis & Co. ESG compensation incentives, 413–414 proxy advisory firms, 375, 377, 379 Glencore, sovereign wealth funds, 357 globalization Germany, 37 Japan, 39 going concerns, external audits, 301 golden parachutes, 325, 326 Goldman Sachs, CEO activism, 415 good faith, state corporate laws, 72 Google, employee activism, 395 Gorsky and large-scale executive stock sales, Alex, 266 governance AGR, 298 corporate governance activist investors, 11 best practices, 12–13 business setting factors, 19 defined, 4, 8–9, 19 empirical research, interpreting, 14–15 ESG, 11 firm performance and corporate governance, 13–14 "one-size-fits-all" approach, 12–13 as organizational discipline, 476–477 Principles of Corporate Governance (Business Roundtable), 397 private equity firms, 11 proxy advisory firms, 12 ratings. See separate entry shareholders, 8–9 stakeholders, 8–9 standards, 9-12 failures Enron, 1 HealthSouth Corp., 1–3 international corporate governance, 4 self-interested behavior, 4–7 Tyco, 1

U.S. corporations, 4 WeWork, 3 family-controlled corporations, 449 agency problems, 450 earnings, 452 largest family-controlled businesses in United States, 449–450 negative effects, 450–451 positive effects, 451 succession planning, 451–452 transparency, 452 nonprofit organizations. See also corporations agency problems, 466 audits, 465 boards of directors, 463–465 compensation, 464, 465-466 by count/activity, 463 donor support, 466 Sarbanes-Oxley Act of 2002, 465 tax-exempt status, 463 trustees, 463-464 United States nonprofits, 462 private equity firms, 458-459 boards of directors, 460-461 compensation, 461 leveraged buyouts, 460 NYSE standards, 460 returns, 461-462 summary statistics, 459 ratings. See ratings venture-based companies. See venture-based companies governance committees, 62 governance systems context, 477 focus of, 475-476 grants (equity), manipulating, 261-263 GRId (Governance Risk Indicators), 430, 434 groupthink, boards of directors, 136-137

H

Halliburton, politically connected boards of directors, 128
Hamm and pledging, Harold, 274
Harley-Davidson, CEO compensation, 223–224
Hastings and sharing information with boards of directors, Reed, 60 HealthSouth Corp., 1–3 external audits, 301-302 fraud, 301–302 hedging, 269 activist hedge funds, 366-369 disclosures. 272 examples of, 270-271 policies, 272 PVF, 270-272 restrictions, 217 wolf pack strategies, 367 zero-cost collars, 270 herding behavior, mergers, 322-323 Hershey Company, insider trading, 265 Hill and lead independent directors, Bonnie, 118 HIP Investor Ratings, 407, 442 Hockaday Jr. and busy directors, Irving, 132 Hofstede Model of Cultural Dimensions, 27 Holliday and CEO/chairman of the board separation, Charles, 114–115 Home Depot, lead independent directors, 118 hopeful saviors, outgoing CEO behaviors, 200 horse races, CEO succession planning, 196 hostile takeovers, 320, 328-329 impact of, 321 mergers, 320-321 compensation incentives, 324 empire building, 322–323 herding behavior, 322–323 hubris, 322–323 targets, acquisitions, 324-325 proxy contests, 320 tender offers, 320 H-shares, 42 hubris, mergers, 322–324 human capital reports, 403 Human Resources (HR), risk management, 171

I

IAB (International Advisory Board), Toyota Motor Corp., 38
IASB (International Accounting Standards Board), 24
Ibbotson and director resignations, Steven, 99
IBM, proxy disclosures and climate risk, 404
Icahn and unwanted acquirers (bidders), Carl, 343 ICE (Immigration and Customs Enforcement), employee activism, 394 IFRS (International Financial Reporting Standard), 24–25 Iger and CEO succession planning, Robert, 195 - 196**IGNITE Strategy**, 404 incentives annual incentives, 234–235 compensation incentives, ESG, 413-415 long-term incentives, 235-237 mergers, 322-325 short-term incentives, 233-235 incorporation, antitakeover protections, 337 - 339indemnification of directors, 73-74 independence boards of directors, 56-57, 122-125 chairmen of the board, 111 conventionally independent, 123-124 independent committees, 125–126 independent directors, 113–116 lead independent directors, 116–119 NYSE, 122-124 U.S. boards of directors, 110–111 socially independent, 123–124 index (passive) investing, 370 India Clause 49, 43 international corporate governance, 43–44 national governance structure, 43–44 individual activist investors, 364-366 information, board evaluations, 97 information communication systems, risk management framework, 170 inside-outside model, CEO succession planning, 193–195 insider trading, 264–267 hedging, 269-273 Rule 10b5-1, 267–269 institutional investors activist hedge funds, 367 blockholders and, 354-356 proxy voting, 357-359 stakeholders, 394-395 insurance, D&O insurance policies, 74-75 interlocked (connected) boards of directors, 134 - 135internal audits, risk management, 171

internal controls audit committees, 287-288 decentralization, risk management, 296-297 external audits, 300 internal environment, risk management framework, 169 international corporate governance, 28 accounting standards, 23-25 Brazil. 44-46 business setting factors, 19 capital market efficiency corporate discipline, 20 economic growth across countries, 20 family-controlled business groups, 20 - 22foreign investments, 21 managerial behavior, 21 pricing, 19-20 China, 41-43 codetermination, 28 corruption, 23 failures of, 4 Germany, 28, 35-37 Hofstede Model of Cultural Dimensions, 27 IASB, 24 IFRS, 24-25 India, 43-44 Japan, 37-40 legal systems, 22-23 regulatory enforcement, 25–26 Russia, 46–47 shareholder-centric view, 28 societal/cultural values, 26-28 South Korea, 40–41 stakeholder-centric view, 28, 37-39 United Kingdom, 31-35 United States, 29-31 international experience, recruiting directors, 82 interpretation, corporate performance, 161 Investment Company Act of 1940, 357, 366 investments active investors, 352 activist investors, 11, 359-361 activist hedge funds, 366–369 individual activist investors, 364-366 blockholders, 354-356 ESG, SRI funds, 363-364 externalities, 399-400

financial services firm/investment advisor retention business model, 158-159 foreign investments, capital market efficiency, 21index (passive) investing, 370 institutional investors, 394–395 activist hedge funds, 367 blockholders and, 354-356 proxy voting, 357–359 passive investors, 352 sovereign wealth funds, 356-357 SRI funds, 363-364, 392 sustainable investment funds, 392-393 IPO (Initial Public Offerings) pre-IPO companies, 455-457 venture-based companies, 453-455 ISS (Institutional Shareholder Services), 428 BlackRock, 396 CGQ, 428-429 GRId, 430, 434 ISS E&S Disclosure QualityScore, 442–443 predictive ability of ratings, 433 proxy advisory firms, 375, 377, 380 QualityScore, 430–431, 434 stakeholder interests, 396 ITP (Insider Trading Policies), 264–265

J

Japan Corporate Governance Code, 40 globalization, 39 international corporate governance, 37-40 keiretsu, 37, 39 Ministry of Justice, 39 national governance structure, 37-40 Olympus Corporation of Japan, 4 poison pills (shareholder's rights plans), 335 stakeholder-centric view, international corporate governance, 37-39 Stewardship Code, 40 Toyota Motor Corp., board of directors, 38 zaibatsu, 37 Jefferies and pay differentials, Michael, 227 JOBS (Jumpstart Our Business Startups) act, 30 Johnson & Johnson large-scale executive stock sales, 266 stock prices and CEO wealth, 255

JPMorgan Chase CEO "brain drain" to private equity firms, 183 executive compensation, 212–213 risk management, 173

K

KBW Bank Index, risk management, 168 keiretsu, 37, 39 Kerr and lead independent directors, Sir John, 118Kikukawa, Tsuyoshi, 4 Kilts and CEO "brain drain" to private equity firms, James, 183 Knight and CEO cultural fit, Phil, 194–195 Koch Industries, 450 Korn/Ferry Institute, outgoing CEO position on boards of directors, 89 Kozlowski and Tyco, Dennis, 1 KPI (Key Performance Indicators) corporate performance metrics, 160 - 162defined. 159 financial KPI, 160, 162 nonfinancial KPI, 160, 162 Kraft, stock prices and CEO wealth, 255 Krispy Kreme, financial restatements, 294

L

labor market for CEOs (Chief Executive Officers), 181–183 labor pools of CEO talent, 184–186 large-scale executive stock sales, 266-267 law boards of directors, state corporate law, 72 federal securities laws, enforcement, 73 securities laws, board of director disclosure obligations, 71 state corporate law boards of directors, 72 business judgment rules, 72 damages, paying, 72 good faith, 72 incorporation, antitakeover protections, 337-339 Walt Disney Company, 72 lead directors, 58 lead independent directors, 116-119

legal implications of stakeholder commitments, 397 - 400legal obligations of directors, 66–70 legal systems corruption, 23 international corporate governance, 22–23 risk management, 171 securities laws, board of director disclosure obligations, 71 Lehman Brothers lead independent directors, 120 outside (nonexecutive) directors, 120 levels of compensation, 221-226 leveraged buyouts, private equity firms, 460 Lewis and CEO/chairman of the board separation, Ken, 114 Liberty Tax, director resignations, 99 linguistic-based analysis, accounting, 298-299 Lockheed Martin, value statements, 152–153 long-term incentives, 235-237 long-term plans, stakeholder interests, 392–397 long-term value, takeovers, 330 losers, succession, 196 loyalty, duty of, 67-68 Lululemon Athletica, risk management, 167

M

MacDonald, Larry J., sustainability skills matrix, 405 majority voting, 65, 371 management behavioral discipline of management and capital market efficiency, 21 boards of directors, 59-60 entrenchment, pay differentials, 228 risk management. See risk management venture-based companies, 453, 457 Vorstand (management board), 35 Manne and market for corporate control, Henry, 320 MAO (Material Adverse Outcomes), 218 market efficiency (capital) corporate discipline, 20 economic growth across countries, 20 family-controlled business groups, 20–22 foreign investments, 21 managerial behavior, 21 pricing, 19-20

market for corporate control, 319 acquisitions. See acquisitions mergers, 321-325 compensation incentives, 322-324 empire building, 322–323 herding behavior, 322–323 hubris, 322-323 targets, acquisitions, 324–325 private equity firms, 322 takeovers. See takeovers market forces, executive compensation, 224 - 225market organizational strategies, 152 Mars, 195, 450 "massaging" earnings, 7 material information, board of director disclosure obligations, 71 McCallister and large-scale executive stock sales, Kevin, 267 McClendon and pledging, Aubrey, 273-274 meetings board evaluations, 97 board meetings, 58 NACD, 58–59 Sarbanes-Oxley Act of 2002, 58 Merck & Co., Research Committees, 63 mergers, 320, 321 compensation incentives, 324 empire building, 322–323 herding behavior, 322–323 hubris, 322–323 targets, acquisitions, 324–325 metrics, corporate performance, 160–162 Michaleski and sustainability skills matrix, Robert B., 405 Microsoft employee activism, 394 executive compensation, 405 unwanted acquirers (bidders), 343 Miller and director resignations, James, 99–100 Ministry of Justice (Japan), 39 misconduct of CEOs, 190-191 misdirected focus of governance systems, 475 - 476mission statements, 151–152 mixing compensation, 230-231 monitoring, risk management, 170 Monsanto, entlastung (vote of discharge), 35 - 36

Moody's Investor Services, credit ratings, 426–428 Morphic Therapeutics, observers (boards of directors), 84 Morris and CEO severance agreements, Michael, 204 Moynihan and CEO/chairman of the board separation, Brian, 114–115 MSCI ESG, 408, 431, 434, 440–442 Mulally and CEO succession planning, Alan, 198–199 Musk and "extreme" compensation, Elon, 225 myopia (acquirers), 330

Ν

NACD (National Association of Corporate Directors), 151 board meetings, 58–59 recruiting directors, 89 risk management, 174 Nadella and employee activism, Satya, 394 Nappier and pay differentials, Denise, 226 - 227Nardelli and lead independent directors, Robert, 118 national governance structures Brazil, 44–46 China, 41-43 Germany, 35–37 India, 43–44 Japan, 37-40 Russia, 46-47 South Korea, 40–41 United Kingdom, 31–35 United States, 29-31 Netflix, board of directors, 60 Neumann and WeWork, Andrew, 3 new CEO skills-and-experience profiles, 200 - 201newly appointed CEOs, 191–193 Newsweek Green, 407 Nike, 450 behind-the-scene activism, 364 CEOs, cultural fit, 194–195 nominating committees, 62 nonexecutive (outside) directors, 119-121 nonfinancial KPI (Key Performance Indicators), 160, 162

non-GAAP metrics, financial reporting, 290-291 nonprofit organizations. See also corporations agency problems, 466 audits, 465 boards of directors, 463-465 compensation, 464, 465-466 by count/activity, 463 donor support, 466 Sarbanes-Oxley Act of 2002, 465 tax-exempt status, 463 trustees, 463-464 United States nonprofits, 462 nonshareholders board of directors duties, 69 ESG, 70-71 Northern Trust, proxy voting, 358 Northrup Grumman, annual incentives, 234-235 Norway Government Pension Fund, 356-357 Novo Mercado, 45-46 N-PX, Form, 357 NRG Energy, CEO activism, 415 NYSE (New York Stock Exchange), 29–30 controlled corporations, 340-341 independent directors, 122–124 private equity firms, 460 risk management, 173

0

objective setting, risk management framework, 169objectivity, corporate performance, 161 observers (boards of directors), 83-84 Ocean Plastics Leadership Summit, 404 OECD (Organization for Economic Cooperation and Development), 55, 151 Olympus Corporation of Japan, 4 "one-size-fits-all" approach, corporate governance, 12–13 operational risk, 166, 171 opinion shopping, 309-310 opinions (auditors), 301, 309-310 opportunity costs, directorships, 92 optimal contracting, 213 Oracle financial restatements, 292-293 pledging, 274 organizational culture, 476

organizational design, 476 organizational discipline, corporate governance as, 476-477 organizational strategies, 151 advantage, 152 boards of directors, 162–164 business models, 155-156 casual business models, 155, 161-162 development process, 156 fast-food chain/employee turnover business model, 156–158 financial services firm/investment advisor retention business model, 158-159 KPI, 159-162 defined, 152-153 development process, 153 environments, 153 implementation process, 154–156 markets, 152 mission statements, 151-152 performance KPI, 159–162 metrics, 160-162 resources, 153 scope, 152 stakeholders, 153 outgoing CEOs behaviors, 199-200 position on boards of directors, 89 outliers, risk management, 165 outside (nonexecutive) directors, 119-121 overhang, stock, 457 overlapping committees, 135–136 oversight executive compensation, 225 oversight capacity (boards of directors), 55–56 risk management, 172–173 Ovitz and state corporate law, Michael, 72 ownership changes in ownership, acquisitions, 321 guidelines boards of directors, 95–96 executive compensation, 217

P

parachutes golden parachutes, 325, 326 tin parachutes, 343 Parker and "extreme" compensation, Doug, 226Parker and cultural fit of CEOs, Mark, 195 passive (index) investing, 370 passive aggressors, outgoing CEO behaviors, 200passive investors, 352 pay differentials among executives, 226-229 CEOs to employees, 229 paying for failure, 204 payouts, deferred, 217-218 PCAOB (Public Company Accounting Oversight Board), 305-306 Pearson and hostile takeovers, Michael, 329 peer groups, executive compensation, 218-219 Peltz, activist hedge funds, 369 Pembina, sustainability skills matrix, 405 pensions FAS/CAS pension adjustment, 234–235 pension funds, 356-357, 361-363 sovereign wealth funds, 356–357 Pepper and characteristics of chairmen of the board, John, 113 Perez and cultural fit of CEOs, William, CEOs, 194 - 195performance abnormal returns, 14–15 alphas, 14–15 awards, 236-237 boards of directors, 139-141, 162-164 CEOs, 183, 186, 188-189, 251-253 corporate performance metrics, 160–162 corporations, lead independent directors, 117 directorships, 93–94, 162–164 event studies, 15 excess returns, 14-15 executive compensation, 225 firm performance corporate governance, 13-14 equity ownership, 251–253 KPI corporate performance metrics, 160–162 defined, 159 financial KPI, 160, 162 nonfinancial KPI, 160, 162 lead independent directors, 117 performance-based director pay, 93-94 Push-Out Scores, 188–189

risk management, 174 share awards, 216-217 targets, acquisitions, 324 Tobin's Q, 15 performance shares (units), 216 perquisites, 216, 237-238 Pershing Square, hostile takeovers, 328–329 personalities of CEOs, 186, 190-191 Pfizer, stock prices and CEO wealth, 255 Pitney-Bowes, board of directors ownership guidelines, 95 planning compensation plans, 214-216 long-term plans, stakeholder interests, 392-397 poison pills (shareholder's rights plans), 331, 333-335 target ownership plans, 253 pledging, 217, 273-274 plurality of votes, board of director elections, 64 poison pills (shareholder's rights plans), 331, 333-335 politics, boards of directors, 127–128 power blockers, outgoing CEO behaviors, 200 precision, corporate performance, 161 predictive ability, ratings, 425–426, 432–434 pre-IPO companies, 455-457 president/COO, CEO succession planning, 195 - 196pricing, capital market efficiency, 19-20 Principles of Corporate Governance, 55, 397 principles-based accounting, 24, 25 private equity firms, 11, 458–459 boards of directors, 460–461 CEOs, 183 compensation, 461 leveraged buyouts, 460 market for corporate control, 322 NYSE standards, 460 returns, 461-462 summary statistics, 459 private-company exchanges, venture-based companies, 453-455 Proctor & Gamble (P&G), activist hedge funds, 369 product sustainability, proxy disclosures, 404 professional directors, recruiting, 85–86 proposals, shareholder, 359-360 proxy access, 66, 372

proxy advisory firms, 12, 375–380
proxy contests, 320, 360–361
proxy disclosures

climate risk, 404
product sustainability, 404

proxy proposals, ESG, 393
proxy voting, 352, 357–359, 361–363, 372–374
Public Responsibility Committees, 63–64
publicly traded companies, China, 42
Push-Out Scores, 188–189
PVF (Prepaid-Variable Forward), 270–272
Pyot and hostile takeovers, David, 328–329

Q

Q (Tobin's), 15 Qatar Investment Authority, sovereign wealth funds, 357 qualified opinions, external audits, 301 QualityScore (ISS), 430–431, 434 Quest Software, 271

R

Rasulo, Jay, CEO succession planning, 195 ratcheting effect, executive compensation, 219 rating agencies, 10-11 ratings, governance corporate governance index, 434 credit ratings, 426-428 CSR ratings, 412 E-Index, 436–439 ESG ratings, 412, 439 evaluating, 443–444 HIP Investor Ratings, 407, 442 ISS E&S Disclosure QualityScore, 442-443 MSCI ESG, 408, 431, 434, 440–441 Sustainalytics, 408, 441–442 TruValue Labs, 408, 443 Vigeo Eiris, 442 G-Index, 434–436, 437–438 ISS, 425-426 CGQ, 428-429 GRId, 430, 434 predictive ability of ratings, 433 QualityScore, 430–431, 434 Moody's Investor Services, 426–428 MSCI ESG, 431, 434

predictive ability, 425–426, 432–434 third-party ratings services, 425–426 viability of governance ratings systems, 438 - 439rational self-interest, 5 ratios of pay among executives, 226-229 CEO to employees, 229 realizable (earned) compensation, 223 realized compensation, 223 recruiting directors, 80-81 active CEOs, 81-82 Analog Devices, 87 appropriate/reasonable compensation, 92–93 committee fees, 91–92 compensation, 90-91 Covidien, 87 disclosure of director qualifications, 86-87 diversity, 84–85 EVA, 94 international experience, 82 opportunity costs, 92 performance-based director pay, 93–94 process of, 87–89 professional directors, 85–86 Regulation S-K, 86 special expertise, 82-84 supplemental pay, 82–84 red flags (fraud), 7 Regulation S-K (SEC), 86 regulatory enforcement, 25-26 Reinhard on removing directors, J. Pedro, 100 relations, board evaluations, 97 removing directors, 66, 98-102 rent extraction, 213-214 reporting climate change impact reports, 403 corporate responsibility reports, 403–404 CSR reports, 406-407 human capital reports, 403 sustainability reports, 403, 406-407 reporting, financial accounting abnormal accruals, 297–298 AGR, 298 audit committees, 286-287 detecting manipulation, 297–299 external audits, 299–302 linguistic-based analysis, 298–299

audit committees, 285-286, 288 accounting quality, 286–287 external audits, 300 internal controls, 287–288 transparency, 287 audits, quality of, 302 auditor dismissals, 309-310 auditor resignations, 309-310 auditor rotations, 308-310 external auditors as CFO, 307–308 GAAS, 305 opinion shopping, 309–310 PCAOB, 305-306 Sarbanes-Oxley Act of 2002, 305-307 structure of audit industry, 302–305 decentralization and internal controls, 296 - 297dismissals, 309-310 external audits, 299, 301 accounting estimates/disclosures, 299-300 audit committees, 300 auditor opinions, 301 fraud, 300–302 internal controls, 300 preparing for, 299 financial restatements, 291-297 fraud. 296 non-GAAP metrics, 290-291 quality of, 288-290 whistleblowers, 288 repricing stocks, 274-277 Republic Services, ESG, 399 reputational risk, 167 **Research Committees**, 63 resignations auditors, 309-310 directors, 99-100 resources, organizational strategies, 153 responding to risk, 170 responsibilities, boards of directors, 55-56 restatements (financial), 6, 291-297 restricted stocks, 216 retirement boards of directors, 111–112 executive compensation, 216-218 returns abnormal returns, 14–15 excess returns, 14-15 private equity firms, 461-462

Reuters, large-scale executive stock sales, 266 "right" measure of pay, determining, 223-224 rights of codetermination, 129 shareholders, 478 stakeholders, 478 **Risk and Compliance Committees**, 63 risk management, 164, 475 2008 financial crisis, 174–175 accounting manipulation, 261 AGR, 298 American Institute of Certified Public Accountants and Chartered Institute of Management Accountants, 174 assessing risk, 170 black swans, 165 boards of directors, 172-174 business models, 166-169 central risk, 171 CEOs, 166 climate risk, proxy disclosures, 404 committees, 172-173 compensation disclosures, 258-259 compliance risk, 167 cultural risk, 171 cultural shortcomings, 170 decentralization, 170 defined, 169 Dodd-Frank Wall Street Reform Act of 2010, 164 - 165enterprise risk, 171 equity ownership, 254-259 excessive risk taking, 256–257 failures, 170 financial risk, 166-167 frameworks, 169–170 GRId, 430, 434 Human Resources (HR), 171 internal audits, 171 legal systems, 171 Lululemon Athletica, 167 MSCI ESG ratings, 431, 440 NACD, 174 NYSE, 173 operational risk, 166, 171 outliers, 165 oversight, 172-173 performance, 174 reputational risk, 167 responding to risk, 170

risk. defined. 165 structural shortcomings, 170-171 tolerance for risk, 165 "transactional" risk management, 170-171 venture-based companies, 453 Wells Fargo, 168 robovoting, 378 Roche on cultural fit of CEOs, Gerry, 194-195 rotating auditors, audit quality, 308–310 Royal Dutch Shell accounting manipulation, 260 lead independent directors, 118 Rule 10b5-1, 267-269 Rule 14a-8 (SEC), 372 rules-based accounting, 24 Russia international corporate governance, 46 - 47national governance structure, 46-47 shareholder-centric view, international corporate governance, 46-47

S

salaries, annual, 215 Salesforce, CEO activism, 415 Salix Pharmaceuticals, hostile takeovers, 329 Sarbanes-Oxley Act of 2002, 9–10, 30 audit committees, 287-288 audits, quality of, 305-307 boards of directors board meetings, 58 lead directors, 58 structure of, 110 clawbacks/deferred payouts, 217 committees, creating, 61 financial reporting, 287–288 independent committees, 125 nonprofit organizations, 465 stock option backtrading, 263 SASB (Sustainability Accounting Standards Board), 406 say-or-pay policies, 35, 239-242 scope, organizational strategies, 152 Scrushy and HealthSouth Corp., Richard, 1 Seagate Technologies, observers (boards of directors), 84 searching, executive search firms, 203

SEC (Securities and Exchange Commission), 29decentralization and internal controls, 296 - 297enforcement, 73 financial restatements, 291 Form N-PX, 357 insider trading, 264–266 Investment Company Act of 1940, 357, 366 proxy advisory firms, 378 proxy voting, 357, 372-373 Regulation S-K, 86 Rule 10b5-1, 267-269 Rule 14a-8, 372 securities laws board of director disclosure obligations, 71 federal securities laws, enforcement, 73 security, cybersecurity, 175-176 self-interested behavior evidence of, 5-7 failures of corporate governance, 4-7 rational self-interest, 5 sensitivity, corporate performance, 161 severance agreements incorporation, antitakeover protections, 338 CEOs, 204-205 share awards, performance, 216-217 shareholder-centric view, international corporate governance, 28 Russia, 46-47 United States, 31 shareholders active investors, 352 activist investors, 359-361 activist hedge funds, 366-369 individual activist investors, 364–366 activity levels, 352 bases composition of, 353-354 size of, 352 behind-the-scene activism, 364 blockholders, 354-356 board of directors duties, 68–69 coordinating, 352 corporate governance, 8-9 democracies corporate engagement, 371, 374-375 majority voting in uncontested director elections, 371

proxy access, 372 proxy advisory firms, 375–380 proxy voting, 372–374 dissident slate, 360-361 ESG, SRI funds, 363-364 feedback on executive compensation, 239-242 free rider problem, 352 German corporate governance, 36 incorporation, antitakeover protections, 337 - 339index (passive) investing, 370 influence of, 351, 353 objectives of, 352 passive investors, 352 pension funds, 361-363 perspective of, 351 poison pills (shareholder's rights plans), 331, 333-335 proposals, 359-360 proxy access, 372 proxy contests, 360–361 proxy voting, 352, 357-359 removing directors, 100 rights of, 478 role of, 351-353 say-or-pay policies, executive compensation, 239 - 242sovereign wealth funds, 356–357 SRI funds, 363–364 TSR, 154–155 uncontested director elections, majority voting, 371 voting rights, incorporation, antitakeover protections, 338 sharing information, boards of directors, 59–60 short-term incentives, 233-235 Side A (D&O insurance policies), 74 Side B (D&O insurance policies), 74 Side C (D&O insurance policies), 74 skills, new CEO skills-and-experience profiles, 200 - 201Smith and HealthSouth Corp., Weston L., 1 socially independent, 123-124 societal/cultural values codetermination, 28 Hofstede Model of Cultural Dimensions, 27 international corporate governance, 26–28 shareholder-centric view, 28, 31 stakeholder-centric view, 28, 37-39

Solso and employee representation, Tim, 130 Sorkin and 2008 financial crisis, Andrew Ross, 175South Korea chaebol, 40-41 international corporate governance, 40–41 national governance structure, 40–41 Southern Company, Georgia Power division, stock prices and CEO wealth, 255, 256 sovereign wealth funds, 356–357 special expertise, recruiting directors, 82-84 specialized committees, 62-64 spring-loading, 263 SPX Corporation, performance-based director pay, 94 SRI (Socially Responsible Investment) funds, 363-364, 392 staggered boards, 64, 331, 335-337 Staggs and CEO succession planning, Tom, 195 - 196stakeholder-centric view, international corporate governance, 28, 37–39 stakeholders, 391-392 CEO views on, 401-402 commitments to economic implications, 397–400 legal implications, 397–400 Principles of Corporate Governance (Business Roundtable), 397 corporate governance, 8-9 CSR, 392, 406–407 director views on, 401–402 employee activism, 394–395 ESG, 392, 398–399 CEO activism, 415–417 CSR ratings, 412 disclosures, 403-407 external assessments, 407–413 Fortune 500 companies, ESG rankings, 408metrics, 394, 402 proxy proposals, 393 incorporation, antitakeover protections, 337-339 institutional investors, 394–395 organizational strategies, 153 pressures incorporating interests in long-term plans, 392–397 proxy proposals, ESG, 393

rights of, 478 SRI funds, 392 sustainability reports, 406-407 sustainable investment funds, 392-393 standing committees, 60 Starbucks CEO activism, 415 exchange offers, 275 state corporate law boards of directors, 72 business judgment rules, 72 damages, paying, 72 good faith, 72 incorporation, antitakeover protections, 337-339 Walt Disney Company, 72 status/career benefits versus compensation, 225 stealth compensation, 237-238 Steel, Myron, 474 Steel Partners, poison pills (shareholder's rights plans), 335 Stewardship Code (Japan), 40 stocks backtrading, 262-263 dual-class shares, 331, 339-341 equity ownership, 252, 254-258 exchange offers, 274-277 insider trading, 264–267 large-scale executive stock sales, 266–267 overhang, 457 ownership guidelines, 95–96, 217 repricing, 274-277 restricted stocks, 216 stock options, 215, 236, 262-263 prices and CEO wealth, 254–258 Strategic Management, 153 strategies, organizational, 151 advantage, 152 boards of directors, 162–164 business models, 155–156 casual business models, 155, 161–162 development process, 156 fast-food chain/employee turnover business model, 156–158 financial services firm/investment advisor retention business model, 158-159 KPI, 159-162 defined, 152–153 development process, 153

environments, 153 implementation process, 154-156 markets, 152 mission statements, 151-152 performance KPI, 159–162 metrics, 160-162 resources, 153 scope, 152 stakeholders, 153 structural shortcomings, risk management, 170 - 171Stumpf and risk management, John, 168 succession planning CEOs, 183, 193, 475 boards of directors, 201–202 board-led searches, 198-199 cultural fit, 194-195 current directors as CEOs, 202 emergency basis, 202 executive search firms, 203 external candidates, 193-195 horse races, 196 inside-outside model, 193-195 losers, 196 new CEO skills-and-experience profiles, 200 - 201outgoing CEO behaviors, 199–200 president/COO, 195-196 process of, 197-201 transition period, 201 family-controlled corporations, 451-452 supervisors, Aufischtstrat (supervisory board), 35 supplemental pay, directorships, 91 Surge Components, director resignations, 99-100 sustainability investment funds, 392–393 product sustainability, proxy disclosures, 404 reporting, 403, 406-407 skills matrix, 405 Sustainalytics, 408, 441–442

Т

takeovers acquirer myopia, 330 antitakeover defenses, 320

antitakeover protections, 330 classified boards, 331, 335–337 incorporation, 337-339 poison pills (shareholder's rights plans), 331, 333–335 staggered boards, 331, 335–337 bargaining power, 330 dual-class shares, 331, 339-341 hostile takeovers, 320, 328-329 impact of, 321 mergers, 320-325 proxy contests, 320 tender offers, 320 impact of, 321 long-term value, 330 mergers, 320-321 compensation incentives, 324 empire building, 322-323 herding behavior, 322–323 hubris, 322–323 targets, acquisitions, 324-325 proxy contests, 320 tender offers, 320 value, determining, 327-330 venture-based companies, 457–458 talent, CEOs development/retention, 183 labor pools of talent, 184–186 target awards, 233 Target Corporation data breaches, 176 ownership guidelines, boards of directors, 95 target ownership plans, 253 targets, acquisitions, 320, 324-327 tax-exempt status, 463 Taylor and activist hedge funds, David, 369 Taylor II and zero-cost collars, Alexander, 270 tender offers, 320 tenure, CEOs, 184, 205 Tesla, "extreme" compensation, 225 testing best practices, 474 predictive ability, ratings, 432-434 theft of data, cybersecurity, 175-176 third-party ESG ratings, 412 third-party ratings services, 425-426 Thornton and CEO succession planning, John, 199timing, value trading through, 262-263

tin parachutes, 343 Tobin's Q, 15 tokenism, boards of directors, 139 tolerance for risk, 165 Too Big to Fail (2009), 175 tournament theory, executive compensation, 228Toyota Motor Corp. board of directors, 38 Genchi Genbutsu, 38 IAB, 38 trading blackout periods, 264-265 hedging, 269-273 insider trading, 264–267 Rule 10b5-1, 267-269 "transactional" risk management, 170-171 transition period, CEO succession planning, 201transparency audit committees, 287 boards of directors, 60 family-controlled corporations, 452 stakeholders, ESG disclosures, 403-407 Travelers, benchmarking executive compensation, 220 Treadway, Jr. and decentralization and internal controls, James, 296–297 Trian, activist hedge funds, 369 trustees, nonprofit organizations, 463-464 TruValue Labs, 408, 444 TSR (Total Shareholder Returns), 154 - 155turnover, CEOs, 186–190 Tyco, 1 Tyson Foods, 450

U

UAW (United Auto Workers), employee representation, 130–131 UBS analysts, HealthSouth Corp., 2 unions, employee representation, 130–131 United Kingdom Anglo-Saxon model, 31 Cadberry Committee Code of Best Practices, 32–34 Companies Acts, 31–32 comply-or-explain system, 34

Corporate Governance Code, 34, 151, 374–375 Directors' Remuneration Report Regulations, 35 international corporate governance, 31-35 national governance structure, 31–35 say-or-pay policies, 35 United States Boehner, U.S. Speaker of the House John, 128 Bush, U.S. President George W., 128 CEO compensation, 221-222, 230-231 Connecticut Retirement Plans and Trust Funds, pay differentials, 226–227 corporate boards of directors, structure of, 110 - 112Delaware Court of Chancery, 397–398 Dodd-Frank Wall Street Reform Act of 2010, 30 executive compensation, 31 family-controlled corporations, 449-450 FASB, 29 FCPA, 7 Federal Reserve, The, risk management, 168 ICE, employee activism, 394 international corporate governance, 29–31 JOBS act, 30 national governance structure, 29–31 nonprofit organizations, 462 NYSE, 29-30 Cheney, U.S. Vice President Richard, 128 Sarbanes-Oxley Act of 2002, 30 SEC, 29 shareholder-centric view, international corporate governance, 31 United Way, sustainability skills matrix, 405 UnitedHealth Group, hedging policies/ disclosures, 272 units (performance shares), 216 unqualified opinions, external audits, 301 unwanted acquirers (bidders), 341-344

V

Valeant Pharmaceuticals International, hostile takeovers, 328–329 value assets, targets, acquisitions, 325 long-term value, takeovers, 330 statements, 151–152 takeovers, determining, 327–330

trading through timing, stock option backtrading, 262–263 Vanguard context, governance systems, 477 corporate engagement, 374 proxy voting, 358 venture-based companies, 452-453 antitakeover protections, 457-458 boards of directors, 454-455, 457 compensation, 457 IPO, 454–455 management, 457 positive effects, 457-458 pre-IPO companies, 455-457 private-company exchanges, 453–455 public offerings, 453 risk management, 453 stock overhang, 457 summary statistics, 453 takeovers, 457–458 verifiability, corporate performance, 161 Verizon, unwanted acquirers (bidders), 343 Vermillion Energy, sustainability skills matrix, 405 viability of governance ratings systems, 438–440 Vigeo Eiris, 442 Vorstand (management board), 35 voting autovoting, 378 board of director elections, 64-66 cumulative voting, 65 dual-class shares, 65 incorporation, antitakeover protections, 338 majority voting, 65, 371 plurality of votes, 64 proxy access, 66 proxy voting, 352, 357-359, 361-363, 372-374 robovoting, 378 vote of discharge (entlastung), 35–36

W

Wall Street Journal executive compensation, 212 stock option backtrading, 263
Walmart, 415, 450
Walt Disney Company CEO succession planning, 195–196 chairmen of the board, characteristics of, 113

president/COO, 195-196 state corporate law, 72 wedges, dual-class shares, 339 Wells Fargo clawbacks/deferred payouts, 218 risk management, 168 WeWork, 3 whistleblowers, 288 Whole Foods, CEO to employee pay differentials, 229 Williamson on interpreting empirical research, Oliver, 14 Wilson and risk management, Chip, 167 wolf pack strategies, 367 women directors, 111, 138-139 Woodford and Olympus Corporation of Japan, Michael, 4 WorldCom, accounting manipulation, 260 Wrigley and cultural fit of CEOs, 195

written consent, boards of directors, 58

X–Y

Xstrata, sovereign wealth funds, 357 Yahoo! data breaches, 176 unwanted acquirers (bidders), 343 Yang and unwanted acquirers (bidders), Jerry, 343 Ying and large-scale executive stock sales, Jun, 267

Ζ

zaibatsu, 37 zero-cost collars, 270

THE DEFINITIVE GUIDE TO HIGH-PERFORMANCE Corporate Governance

Fully updated for the latest research, trends, and regulations, *Corporate Governance Matters, Third Edition*, offers comprehensive and objective information for everyone seeking to improve corporate governance—from directors to institutional investors to policymakers and researchers.

To help you design highly effective governance, David Larcker and Brian Tayan thoroughly examine current options, reviewing what is and isn't known about their impact on organizational performance. Throughout, they take a strictly empirical and non-ideological approach that reflects rigorous statistical and research analysis and real-life examples. They address issues ranging from board structure, processes, operations, and functional responsibilities to institutional investors, outside stakeholders, and alternative forms of governance.

New discussions of:

- Environmental, Social, and Governance (ESG) activity and ratings
- Stakeholder interests
- CEO activism
- CEO misbehavior
- Cybersecurity risks

Extensively revised coverage of:

- Executive compensation
- Leadership and succession planning
- Director recruitment, evaluation, turnover, and more

Additional resources are available at The Corporate Governance Research Initiative, Stanford Graduate School of Business: www.gsb.stanford.edu/cgri-research.

DAVID LARCKER is James Irvin Miller Professor of Accounting at Stanford Graduate School of Business (Emeritus); Director of the Corporate Governance Research Initiative; Senior Faculty, Arthur and Toni Rembe Rock Center for Corporate Governance; and trustee of the Wells Fargo Funds. His research focuses on executive compensation, corporate governance, and managerial accounting.

BRIAN TAYAN, member of the Corporate Governance Research Initiative at Stanford Graduate School of Business, has published studies on boards of directors, succession planning, executive compensation, financial accounting, and shareholder relations. He holds an MBA from Stanford Graduate School of Business and a BA from Princeton University.

Register Your Product

at **informit.com/register** for convenient access to downloads, updates, and/or corrections as they become available.

informit.com/business



Cover design: Chuti Prasertsith Cover photograph: inter reality/Shutterstock Category: Corporate Governance/Business

